Power and Structure-Variable Fluorinating Agents. The N-Fluoropyridinium Salt System

Teruo Umemoto,* Shinji Fukami,¹ Ginjiro Tomizawa, Kikuko Harasawa, Kosuke Kawada,¹ and Kyoichi Tomita¹

Contribution from the Sagami Chemical Research Center, Nishi-Ohnuma 4-4-1, Sagamihara, Kanagawa 229, Japan. Received April 12, 1990

Abstract: The usefulness of the N-fluoropyridinium salt system as a source of fluorinating agents was examined by using substituted or unsubstituted N-fluoropyridinium triflates 1-11, N-fluoropyridinium salts possessing other counteranions 1a-d and 3a, and the counteranion-bound salts, N-fluoropyridinium-2-sulfonates 12 and 13. Electrophilic fluorinating power was found to vary remarkably according to the electronic nature of the ring substituents. This power increased as the electron density of positive nitrogen sites decreased, and this was correlated to the pKa values of the corresponding pyridines. By virtue of this variation, it was possible to fluorinate a wide range of nucleophilic substrates differing in reactivity. It is thus possible to fluorinate aromatics, carbanions, active methylene compounds, enol alkyl or silyl ethers, vinyl acetates, ketene silyl acetals, and olefins through the proper use of salts pentachloro 6 through 2,4,6-trimethyl 2, their power decreasing in this order. All the reactions could be explained on the basis of a one-electron-transfer mechanism. N-Fluoropyridinium salts showed high chemoselectivity in fluorination, the extent depending on the reactive moiety. In consideration of these findings, selective 9α -fluorination of steroids was carried out by reacting 1 with tris(trimethylsilyl ether) 73 of a triketo steroid. Regio- or stereoselectivity in fluorination was determined by a N-fluoropyridinium salt structure. Steric bulkiness of the N-F surroundings hindered the ortho fluorination of phenols and aniline derivatives, while the capacity for hydrogen bonding on the part of the counteranions prompted this process, and the counteranion-bound salts 12 and 13 underwent this fluorination exclusively or almost so. Both bulky N-fluoropyridinium triflates 2 and 7 preferentially attacked the 6-position of the conjugated vinyl ester of a steroid from the unhindered β -direction to give a thermally unstable 6β -fluoro isomer. On the basis of these results, N-fluoropyridinium salts may be concluded to constitute a system that can serve as a source of the most ideal fluorinating agents for conducting desired selective fluorination through fluorinating capacity or structural alteration.

Introduction

Since fluorinated organics are particularly significant from the standpoint of biological activity provided a specific site of an organic molecule is substituted with a fluorine atom(s),² much effort has been made to develop new reagents and methods for selective fluorination.³ Electrophilic fluorinating agents such as $F_{2,4}^{4}$ CF₃OF,⁵ FCIO₃,⁶ PhIF₂,⁷ CF₃COOF,⁸ CH₃COOF,⁹ XeF₂,¹⁰ and CsSO₄F¹¹ require special equipment and techniques due to their explosive, toxic, unstable, and hygroscopic qualities. N-Fluoroperfluoropiperidine,¹² N-fluoropyridone,¹³ and N-fluoro-

- (1) (a) Biomedical Aspects of Fluorine Chemistry; Filler, R., Kobayashi,
 Y., Eds.; Kodansha Ltd.: Tokyo, 1982. (b) Kumadaki, I. Yuki Gosei Kagaku
 Kyokai Shi 1984, 42, 786. (c) Yoshioka, H.; Takayama, C.; Matsuo, N. Ibid. 1984, 42, 809.
- (3) (a) Schlosser, M. Tetrahedron 1978, 34, 3. (b) Gerstenberger, M. R.
 C.; Haas, A. Angew. Chem., Int. Ed. Engl. 1981, 20, 647. (c) Rozen, S.;
 Filler, R. Tetrahedron 1985, 41, 111. (d) Welch, J. T. Tetrahedron 1987, 43, 3123. (e) Fuchikami, T. Yuki Gosei Kagaku Kyokai Shi 1984, 42, 775. (4) Purrington, S. T.; Kagan, S. B. Chem. Rev. 1986, 86, 997 and references of the state descent desce ences cited therein.
- ences cited therein.
 (5) (a) Alker, D.; Barton, D. H. R.; Hesse, R. H.; Lister-James, J.; Markwell, R. E.; Pechet, M. M.; Rozen, S.; Takeshita, T.; Toh, H. T. Nouv. J. Chem. 1980, 4, 239 and references cited therein. (b) Middleton, W. J.; Bingham, E. M. J. Am. Chem. Soc. 1980, 102, 4845.
 (6) (a) Machleidt, H. Liebigs Ann. Chem. 1964, 676, 66. (b) Schlosser. M.; Heinz, G. Chem. Ber. 1969, 102, 1944. (c) Dersch, R.; Reichardt, C. Liebigs Ann. Chem. 1982, 1348.
 (7) Tsushima T.; Kawada K.; Tsuii T. Tatenhadapa Latt 1982, 22, 1166.

- Tsushima, T.; Kawada, K.; Tsuji, T. Tetrahedron Lett. 1982, 23, 1165. (8) (a) Rozen, S.; Lerman, O. J. Org. Chem. 1980, 45, 672. (b) Rozen,
 S.; Menahem, Y. J. Fluorine Chem. 1980, 16, 19.
 (9) Rozen, S.; Lerman, O.; Kol, M.; Hebel, D. J. Org. Chem. 1985, 50.
- 4753 and references cited therein.

4753 and references cited therein.
(10) (a) Filler, R. Isr. J. Chem. 1978, 17, 71. (b) Zajc, B.; Zupan, M. J. Chem. Soc., Chem. Commun. 1980, 759. (c) Janzen, A. F.; Wang, P. M. C.; Lemire, A. E. J. Fluorine Chem. 1983, 22, 557. (d) Shellhamer, D. F.; Curtis, C. M.; Dunham, R. H.; Hollingsworth, D. R.; Ragains, M. L.; Richardson, R. E.; Heasley, V. L. J. Org. Chem. 1985, 50, 2751. (e) Patrick, T. B.; Nadji, S. J. Fluorine Chem. 1988, 39, 415.
(11) (a) 1p, D. P.; Arthur, C. D.; Winans, R. E.; Appelman, E. H. J. Am. Chem. Soc. 1981, 103, 1964. (b) Appelman, E. H.; Basile, L. J.; Hayatsu, R. Tetrahedron 1988, 44, 6505. (d) Stavber, S.; Zupan, M. Tetrahedron lett. 1989, 42, 2737. (e) Stavber, S.; Planinsek, Z.; Zupan, M. Tetrahedron lett. 1989, 45, 2737. (e) Stavber, S.; Planinsek, Z.; Zupan, M. Tetrahedron Lett. 1989, 30, 6095.

N-alkylarenesulfonamides¹⁴ are easy to handle but have low reactivity. Reactive agents are thus difficult to handle, while those that are stable have a limited scope of application. N-Fluoro-quinuclidinium salts,¹⁵ N-fluoroperfluoroalkylsulfonamides,¹⁶ and N-fluorosultums¹⁷ are the most recently developed reagents.

Various stable N-fluoropyridinium salts were synthesized as described in a previous paper.¹⁸ In our preliminary studies,¹⁹ certain N-fluoropyridinium triflates were found to function as useful fluorinating agents differing in power. Extensive studies on the fluorinating reactivities of various N-fluoropyridinium salts indicate the electrophilic fluorinating power of N-fluoropyridinium salts to change greatly with reduction in the electron density of the N⁺-F site and variation in power according to ring substituents to make possible the fluorination of a wide variety of substrates differing in reactivity, while structural variation arising from ring substituents or counteranion parts greatly reflects selectivity in fluorination. This paper describes new fluorinating agents that comprise the N-fluoropyridinium salt system, their power, structural variation, and applications to mild and selective fluorinations.

Experimental Section

General Methods. The structure assignment of the reaction products was carried out by comparison of authentic samples or by spectral

(12) Banks, R. E.; Williamson, G. E. Chem. Ind. (London) 1964, 1864.
(13) (a) Purrington, S. T.; Jones, W. A. J. Org. Chem. 1983, 48, 761. (b) J. Fluorine Chem. 1984, 26, 43.
(14) (a) Barnette, W. E. J. Am. Chem. Soc. 1984, 106, 452. (b) Lee. S. H.; Schwartz, J. J. Am. Chem. Soc. 1986, 108, 2445.
(15) (a) Banks, R. E.; Du Boisson, R. A.; Tsiliopoulos, E. J. Fluorine Chem. 1986, 32, 461. (b) Banks, R. E.; Du Boisson, R. A.; Morton, W. D.; Tsiliopoulos, E. J. Chem. Soc., Perkin Trans. I 1988, 2805.
(16) Singh, S.; DesMarteau, D. D.; Zuberi, S. S.; Witz, M.; Huang, H.-N. J. Am. Chem. Soc. 1987, 109, 7194.
(17) Differding, E.; Lang, R. W. Tetrahedron Lett. 1988, 29, 6089.
(18) Umemoto, T.; Tomita, K. Tetrahedron Lett. 1986, 27, 3271. Umemoto, T.; Harasawa, K.; Tomizawa, G.; Kawada, K.; Tomita, K. Submitted as a full paper. as a full paper.

 (19) (a) Umemoto, T.; Kawada, K.; Tomita, K. Tetrahedron Lett. 1986, 27, 4465.
 (b) Umemoto, T.: Tomizawa, G. Bull. Chem. Soc. Jpn. 1986, 59, 3625.

⁽¹⁾ Onoda Cement Co., Ltd.

analyses. Data of new compounds are shown in each section. Melting points were uncorrected. Distillation was done by using a glass tube oven, and the boiling points were bath temperatures. ¹H NMR spectra were recorded with a Varian XL-100 or EM 390 NMR spectrometer or a Bruker AM-400 NMR spectrometer with tetramethylsilane as an internal standard. ¹⁹F NMR spectra were measured with a Varian XL-100 or XL-300 NMR spectrometer or a Hitachi R-20B NMR spectrometer. ¹⁹F NMR chemical shifts were reported in ppm upfield from trichlorofluoromethane as an internal standard. Chloroform-d was used as a solvent for ¹H and ¹⁹F NMR, unless otherwise noted. IR spectra were measured on a Jasco A-202 diffraction grating infrared spectrometer. GC analyses were carried out on a Shimazu gas chromatograph with a column (3-4 m × 3 mm) packed with PEG-20M on Support B for fluorinated anisoles, one packed with KG-02 on Uniport for fluorinated phenols, or one packed with SE-30 on Chromosorb W AW DMCS for other products.

Materials. N-Fluoropyridinium salts were prepared according to methods reported in our previous paper.¹⁸ An enol ethyl ether, vinyl acetates, enol trimethylsilyl ethers, and enamines of steroids and other enol ethers were prepared according to well-known methods.²⁰ 58-Androstan-3.11,17-trione was prepared in 66% yield along with its 5α isomer (22%) from commercially available androst-4-en-3,11,17-trione by hydrogenation on Pd/C in ethanol containing 10% hydrochloric acid.²¹ The solvents used for the reactions were dried by usual methods before usc. Other commercially available compounds were used without further purification, unless otherwise noted.

Controlled Fluorination of Anisole with N-Fluoropyridinium Triflates 1-6. A N-fluoropyridinium triflate (0.5 mmol) was added to a solution of 0.5 mmol of anisole in 2 mL of a halocarbon, and the mixture was stirred under argon atmosphere at the temperature shown in Table 1. Each reaction temperature was set so as to allow the N-fluoropyridinjum triflate to react with anisole smoothly. The ending point of the reaction was the time when the triflate was consumed. It was checked by using an aqueous potassium iodide solution. After the reaction was finished, the reaction mixture was analyzed by GLC. The results are shown in Table 1.

Fluorination of Aromatics. General Procedure. A N-fluoropyridinium triflate (1 mmol) was added to a solution of 1 mmol of a substrate in 2-3 mL of a solvent. The solvents and the reaction conditions are shown in Tables 11-V and in the Results section. ¹⁹F-NMR yields or GLC yields were determined by analyzing the reaction mixtures of which reactions finished. For isolation of fluoro products, after some diethyl ether was added to the reaction mixture, the organic layer was washed with water. dried with anhydrous magnesium sulfate, filtered, and evaporated. The rcsulting residue was purified by the usual methods such as column chromatography on silica gel, distillation, recrystallization, or GLC according to the fluoro products. 22 and 23 could not be separated from cach other. Methyl 3-fluoro-4-hydroxybenzoate: mp 91-93 °C; ¹H NMR δ 3.88 (3 H, s, CH₃), 5.5–6.3 (1 H, OH), 7.00 (1 H, dd, J = 8, 8 Hz, 5-H), 7.75 (2 H, d, J = 10 Hz, 2, 6-H); ¹⁹F NMR 138.4 (br s): 1R (KBr) 3200 (OH), 1695 (CO) cm⁻¹: mass spectrum, m/e 170 (M⁺). Methyl 3-(3'-fluoro-4'-hydroxyphenyl)-2-phthalimidopropanate (20): mp 108-109 °C: 1H NMR & 3.46 (2 H, m, CH2), 3.76 (3 H, s, CH3), 5.07 (1 H, dd, J = 7.8, 10.8 Hz, CH), 5.79 (1 H, br s, OH), 6.7–7.0 (3 H. m), 7.6–7.9 (4 H, m): ¹⁹F NMR 137.3 (s); 1R (KBr) 3250 (OH), 1755 (COO), 1700 (CON) cm⁻¹. 2- and 4-Fluoroestrone (22) and (23): ¹H NMR (400 MHz) δ 0.91 (3 H, s, CH₃), 6.72 (1 H, d, J = 9.1 Hz, 4-H for 22), 6.81 (1 H, dd, J = 9.0, 9.0 Hz, 2-H for 23), 6.94 (1 H, d, J = 9.0 Hz, 1-H for 23), 6.97 (1 H, d, J = 12.8 Hz, 1-H for 22); ¹⁹F NMR 144.5 (dd. J = 13.9 Hz for 22), 145.8 (d, J = 9 Hz. for 23); 1R (KBr) 3270 (OH), 1722 (CO) cm⁻¹: mass spectrum, m/e 288(M⁺). Methyl 3-fluoro-4-hydroxyphenylacetate (28): oil; ¹H NMR δ 3.50 (2 H, s, CH₂), 3.63 (3 H, s, CH₃). 5.37 (1 H, br s, OH), 6.70-7.10 (3 H, m. phcnyl); ¹⁹F NMR 140.3 (s); 1R (KBr) 3400 (OH), 1720 (CO) cm⁻¹; mass spectrum, m/e 184 (M⁺). 4-Fluoro-4-[(methoxycarbonyl)methyl]cyclohexa-2,5-dien-1-one (29): oil; ¹H NMR δ 2.90 (2 H, d, J = 17.2 Hz, CH₂). 3.64 (3 H, s, CH₃), 6.1-6.2 (2 H, m), 6.7-7.1 (2 H, m): ¹⁹F NMR 149.6 (t. J = 17.2 Hz); 1R (KBr) 1740 (COO), 1680 (CO), 1640 (C=C) cm⁻¹; mass spectrum, m/e 198 (M⁺). Anal. Calcd for C₉H₉FO₃: C, 58.69; H, 4.93. Found: C, 58.87; H, 5.06. Methyl **3-fluoro-4-methoxyphenylacetate (25)**: oil: ¹H NMR δ 3.49 (2 H, s, CH₂). 3.68 (3 H, s, CH₃), 3.84 (3 H, s, CH₃), 6.8–7.2 (3 H, m): ¹⁹F NMR 134.6 (s); 1R (neat) 1740 (CO) cm⁻¹; mass spectrum, m/e 198 (M⁺) N-Benzyl-2-(ethoxycarbonyl)-3-fluoroindole: mp 69.5-70.5 °C (hexane): ¹H NMR δ 1.33 (3 H, t, J = 7 Hz, CH₃), 4.31 (2 H, q, J =

Table 1. Controlled Fluorination of Anisole with N-Fluoropyridinium Triflates

salt		temp	time	conv ^a	product (yield ^b (%))	
(1 equiv)	solv	(°C)	(h)	(%)	14	15
2	(CHCl ₂) ₂	147	10	68	42	с
1	$(CHCl_2)_2$	120	18	72	36	с
3	(CH ₂ Cl),	83	18	65	48	50
4	CH ₂ Cl ₂	40	23	71	44	48
5	CH ₂ Cl ₂	40	7	71	41	41
6	CH ₂ Cl ₂	rt	0.25	91	36	38

^a Determined by GLC. ^b Determined by GLC on the basis of the consumed anisole. 'The yields could not be determined because of overlapped impurities of the solvent used.

7 Hz, CH₂), 5.70 (2 H, s, NCH₂), 6.90-7.75 (9 H, m, phenyl); ¹⁹F NMR 154.1 (s); IR (nujol) 1700 (CO) cm⁻¹; millimass spectrum 297.1173 (calcd for $C_{18}H_{16}FNO 297.1166$). (2-Fluoro-4-methylphenyl)urethane: mp 49-50 °C: ¹H NMR δ 1.31 (3 H, t, J = 7.1 Hz, CH₃). 2.28 (3 H, s. CH₃). 4.27 (2 H, q, J = 7.1 Hz, CH₂), 6.70-6.78 (1 H, br s, NH). 6.83-6.93 (2 H, m), 7.90 (1 H, t, J = 8.4 Hz); ¹⁹F NMR 133.1 (s); 18 (KBr) 3450, 3320, 1700 (CO) cm⁻¹; mass spectrum, m/e 197 (M⁺).

Fluorination of Carbanions. Typical Procedure. At room temperature, 1 mmol of N-fluoro-2,4,6-trimethylpyridinium triflate (2) was added in several portions into a THF solution of sodium salt of diethyl phenylmalonate, which was in situ prepared by treating 1 mmol of diethyl phenylmalonate with 1 mmol of 60% sodium hydride in oil in 2 mL of THF at 0 °C. After 30 min, the reaction mixture was poured into dilute hydrochloric acid and extracted with diethyl ether. The extract was washed with aqueous sodium bicarbonate solution and then with water. dried with anhydrous magnesium sulfate, filtered, and evaporated. The resulting residue was column chromatographed on silica gel by using a 1:1 mixture of methylene chloride and hexane as an eluent to give diethyl fluorophenylmalonate as an oil in 83% yield. Diethyl phenyl(2pyridyl)malonate (38): mp 103-105 °C; ¹H NMR δ 1.27 (6 H, t, J = 6.7 Hz. CH₃). 4.30 (4 H, q. J = 6.7 Hz, CH₂), 7.00–7.35 (7 H, m, phenyl and 3.5-H), 7.55 (1 H, m, 4-H), 8.52 (1 H, m, 6-H); 1R (KBr) 1730 (CO) cm⁻¹; mass spectrum, m/e 313 (M⁺). Anal. Calcd for C₁₈H₁₉NO₄: C, 69.00; H, 6.07; N, 4.47. Found: C, 69.03; H, 6.17; N, 4.40. Diethyl phenyl(4-tert-butyl-2-pyridyl)malonate (39): bp 190 °C/4 mmHg; ¹H NMR δ 1.26 (9 H, s, t-Bu), 1.27 (6 H, t, J = 7.1 Hz, CH₃), 4.34 (4 H, q, J = 7.1 Hz, CH₂), 7.19 (1 H, dd, J = 5.3, 1.9 Hz, 5-H), 7.23-7.32 (5 H, m, phenyl), 7.62 (1 H, dd, J = 1.8, 0.7 Hz, 3-H), 8.46 (1 H, dd, J)J = 5.3, 0.7 Hz, 6-H: IR (neat) 1740 (CO) cm⁻¹: mass spectrum, m/e369 (M⁺). Anal. Calcd for $C_{22}H_{27}NO_4$: C, 71.54; H, 7.32; N, 3.79. Found: C, 71.41; H, 7.39; N, 3.73. Diethyl phenyl(2,6-dimethyl-4pyridyl)malonate (40); bp 190 °C/4 mmHg; ¹H NMR 8 1.23 (6 H, t, pyridyl)malonate (40): bp 190 °C/4 mmHg; 'H NMR δ 1.23 (6 H, t, J = 7.5 Hz. CH₃). 2.48 (6 H, s, CH₃), 4.58 (4 H, q, J = 7.5 Hz, OCH₂), 6.95 (2 H, s, pyridyl). 7.28 (5 H, m, phenyl); IR (KBr) 1735 (CO) cm⁻¹: mass spectrum. m/e 341 (M⁺). Anal. Calcd for C₂₀H₂₃NO₄: C, 70.18; H, 7.02; N, 4.09. Found: C, 70.28; H, 6.75; N, 3.99. **2**-Fluoro-**2**-methyl-1,**3**-cyclopentadione: ¹H NMR δ 1.53 (3 H, d, J = 22.5 Hz, CH₃), 2.6-3.2 (4 H, m, CH₂); ¹⁹F NMR 172.5 (q, J = 22.5 Hz). Fluoro(phenyl)malononitrile: ¹H NMR δ 7.3-7.8 (m, phenyl); ¹⁹F NMR 118.9 (.) Ethyl (phenylsulfonyl)fluoropetate: hp 150-160 °C/1 118.9 (s). Ethyl (phenylsulfonyl)fluoroacetate: bp 150-160 °C/1 mmHg; ¹H NMR δ 1.30 (3 H, t, J = 7.5 Hz, CH₃), 4.28 (2 H, q, J = 7.5 Hz, CH_2), 5.57 (1 H, d, J = 48.0 Hz, CHF), 7.43-8.10 (5 H, m, phenyl); ¹⁹F NMR 180.9 (d. J = 48.0 Hz); 1R (neat) 1760, 1450, 1340. phenyly, T invit is spectrum, m/e 246 (M⁺). Anal. Calcd for $C_{10}H_{11}FO_4S$: C. 48.77; H, 4.50. Found: C. 48.64; H, 4.65. Ethyl (phenylsulfonyl)difluoroacetate: oil; ¹H NMR δ 1.38 (3 H, t, J = 6.6 Hz, CH₃). 4.43 (2 H, q, J = 6.6 Hz, CH₂). 7.47–8.17 (5 H, m, phenyl): ¹⁹F NMR 107.6 (s); IR (neat) 1770, 1445, 1355, 1300 cm⁻¹; mass spectrum. m/e 264 (M⁺). Diethyl chlorofluoromalonate: bp 120-130 °C/30 mmHg: ¹H NMR δ 1.35 (6 H, t, J = 7.2 Hz, CH₃), 4.35 (4 H, q, J = 7.2 Hz, CH₂): ¹⁹F NMR 120.0 (s): IR (neal) 1780 (CO) cm⁻¹: mass spectrum, m/e 215 (M⁺ + 3), 213 (M⁺ + 1). Anal. Calcd for C₇H₁₀CIFO₄: C, 39.55; H, 4.74. Found: C, 39.43; H, 4.57.

Lewis Acid-Catalyzed Fluorination of Active Methylene Compounds. General Procedure. In a flask, 50-56 mg (ca. 0.4 mmol) of zinc chloride was placed and dried at 120-130 °C for ca. 1 h under vacuum. After that, the flask was filled with argon and cooled to room temperature. To the flask were added 2 mL of dichloroethane, 1 mmol of an active methylene compound, and 1 or 2 mmol of N-fluoro-2,4,6-trimethylpyridinium triflate (2). The mixture was stirred under the conditions shown in Table VII. After the reaction, the usual post-treatment was carried out for the isolation of the fluoro products. Aluminum chloride was used without predrying. 2,2-Difluoro-1,3-diphenyl-1,3-propanedione (44): mp 60-61 °C (hexane); ¹H NMR δ 7.32-7.77 (6 H, m, phenyl).

⁽²⁰⁾ House, H. O. Modern Synthetic Reactions, 2nd ed.; W. A. Benjamin,

Inc.: CA, 1972.
 (21) (a) Augustine, R. L. J. Org. Chem. 1958, 23, 1853. (b) Augustine,
 R. L.; Broom, A. D. Ibid. 1960, 25, 802.

7.95-8.23 (4 H, m, phenyl): ¹⁹F NMR 102.8 (s); 1R (KBr) 1700 (CO)) cm⁻¹; mass spectrum. m/e 260 (M⁺). Anal. Calcd for C₁₅H₁₀F₂O₂: C. 69.23; H, 3.87. Found: C, 69.28; H, 3.97. **2**-Fluoro-1,3-diphenyl-1,3-propanedione (45): mp 72-75 °C (hexane): ¹H NMR δ 6.50 (1 H, d, J = 48.0 Hz, CHF), 7.30-7.73 (6 H, m, phenyl), 7.90-8.20 (4 H, m, phenyl); ¹⁹F NMR 186.8 (d, J = 48.0 Hz); 1R (KBr) 1670 (CO) cm⁻¹; mass spectrum, m/e 242 (M⁺). Anal. Calcd for C₁₅H₁₁FO₂: C, 74.37; H, 4.57. Found: C, 74.46; H, 4.52. Ethyl **2,2-difluoroacetoacetate**: ¹H NMR δ 1.37 (3 H, t, J = 7.2 Hz, CH₃), 2.42 (3 H, t, J = 1.8 Hz, COCH₃), 4.38 (2 H, q, J = 7.2 Hz, CH₂): ¹⁹F NMR 112.5 (s): 1R (neat) 1780. 1760 cm⁻¹: mass spectrum, m/e 166 (M⁺).

Fluorination of Enol Alkyl Ethers. General procedure is the same as for the fluorination of aromatics. The used amount of enol alkyl ethers is 1 equiv to N-fluoropyridinium salt 1 except for 46 and 48 of which the amount was 1.2-1.4 equiv. The reaction conditions are shown in eqs 3-6 and Scheme II. In the fluorination of dihydrofuran 48, 2 mol % of pyridinc was added to the reaction mixture. For isolation of salts 47 and 49, diethyl ether was added to the reaction mixture, and the resulting oil was isolated by a decantation method. The oil was again dissolved in methylene chloride, and diethyl ether was added to the solution. The resulting oil was isolated and dried under vacuum. In the case of 1methoxycyclohexene, after a mixture of 1 and 1-methoxycyclohexene in methylene chloride was stirred for 2-4 h at room temperature, an amount of water was added to the reaction mixture, and the mixture was stirred for 1 h at room temperature in order to carry out the acid hydrolysis. giving 55 in 60% overall yield. N-(3-Fluoro-2,3,5,6-tetrahydro)-2-pyranyl)pyridinium triflate (47): ¹H NMR (CD₃CN) δ 1.10-2.54 (4 H. m. CH₂CH₂), 3.70-4.50 (2.5 H. m. CH₂O and ¹/₂ CHF). 5.07 (¹/₂ H. dm, J = 51 Hz, CHF for trans or cis isomer), 5.90 (¹/₂ H, dd, J = 90. 3.8 Hz. CHN for trans or cis isomer) 6.15 ($\frac{1}{2}$ H, d, J = 22.5 Hz, CHN for trans or cis isomer), 8.03-9.15 (5 H, m, pydinium); ¹⁹F NMR (C- D_3CN) 77.3 (3 F. s. CF_3), 185.3 ($^1/_2$ F, d, J = 51 Hz. CF for trans or cis isomer), 205.9 ($^1/_2$ F. ddd, J = 51. 51, 21 Hz. CF for trans or cis isomer); 1R (KBr) 1630, 1480, 1260, 1157, 1025 cm⁻¹. N-(3-Fluoro-2,3,4,5-tetrahydro-2-furanyl)pyridinium triflate (49): ¹H NMR (CD₁C-N) δ 2.1–3.0 (2 H, m, CH₂), 4.28–4.85 (2 H, m, CH₂O), 5.57 ($^{1}/_{2}$ H, dm. J = 48 Hz for trans or cis isomer), 5.70 ($^{1}/_{2}$ H, dm, J = 53 Hz, CHF for trans or cis isomer), 6.41-6.69 (1 H, m, CHN), 8.0-9.05 (5 H, m, pyridinium); ¹⁹F NMR (CD₃CN) 77.8 (s, CF₃), 181.7 (m, CF for trans or cis isomer), 192.9 (m, CF for trans and cis isomer); 1R (KBr) 1610, 1480, 1260, 1155, 1025 cm⁻¹

Preparation of 5-Fluorouracil Derivatives 50α , 50β , 51α , and 51β . General Procedure: N,N'-Bis(trimethylsilyl)-5-fluorouracil (1.03 mmol) was added to a solution of 1.49 mmol of 47 or 49 in 2 mL of N,N-dimethylformamide, and the mixture was stirred on an oil bath of 120 °C for 4 h under argon atmosphere. The reaction mixture was poured into water and extracted with methylene chloride. The extract was dried with anhydrous magnesium sulfate, filtered, and evaporated. The resulting two isomeric 5-fluorouracil derivatives were separated by column chromatography on silica gel by using a 1:1 mixture of ethyl acetate and hexane as an eluent. 5-Fluoro-1-(trans-3'-fluoro-2',3',5',6'-tetrahydro-2'-pyranyl)uracil (50α): mp 226-231 °C (with dec) (ethyl acetate-hexane); ¹H NMR (CD₃CN-DMSO- d_6) δ 1.46-2.56 (m, CH₂CH₂), 3.37-4.10 (2 H, m, 5'-H), 4.53 (1 H, dm, J = 47.0 Hz, 2'-H), 5.50 (1 H, dm, J = 9.0 Hz, 1'-H), 7.61 (1 H, d, J = 7.2 Hz, 6-H); ¹⁹F NMR (CD₃CN-DMSO-d₆) 165.7 (d, 5-F), 185.2 (d, J = 47 Hz, 2'-F); 1R (KBr) 3450, 1730, 1710, 1660, 1260, 1080 cm⁻¹. Anal. Calcd for C₉H₁₀F₂N₂O₃: C, 46.56; H, 4.34; N, 12.06. Found: C, 46.61; H, 4.37; N. 12.10. 5-Fluoro-1-(cis-3'-fluoro-2',3',5',6'-tetrahydro-2'-pyranyl)uracil (50β): mp 205-207 °C (ethyl acetate-hexane); ¹H NMR (CD₁CN-DMSO-d₆) § 1.30-2.60 (m, CH₂CH₂), 3.57-4.26 (2 H, m, 5'-H). 4.70 (1 H, br d, J = 49.5 Hz, 2'-H), 5.54 (1 H, d, J = 25.2 Hz, 1'-H), 7.62 (1 H, dd, J = 7.2, 1.5 Hz, 6-H); ¹⁹F NMR (CD₃CN-DMSO-d₆) 168.0 (d. 5-F), 204.4 (m, 2'-F); IR (KBr) 3450, 1730, 1700, 1670, 1260, 1100 cm⁻¹. Anal. Calcd for $C_9H_{10}F_2N_2O_3$: C. 46.56; H. 4.34; N, 12.06. Found: C, 46.43; H, 4.28; N, 12.03. 5-Fluoro-1-(*trans-3'-fluoro-*2',3'.4'.5'-tetrahydro-2'-furanyl)uracil (51 α): mp 209–215 °C (with dec) (ethyl acetate-hexane): ¹H NMR (CD₃CN-DMSO-d₆) δ 2.15–2.50 (2 H. m. 3'-H), 4.07 (1 H, dd, J = 16.5, 8.3 Hz, 4'-H), 4.38 (1 H, dd, J= 11.3, 8.3 Hz, 4'-H), 5.21 (1 H, dm, J = 51.3 Hz, 2'-H), 5.77 (1 H. d. J = 13.5 Hz, 1'-H), 7.44 (1 H, d, J = 6.3 Hz, 6-H); ¹⁹F NMR (CD₃CN-DMSO-d₆) 166.8 (d, 5-F), 180.0 (m, 2'-F); 1R (KBr) 3450. 1710. 1680, 1260, 1110, 1095 cm⁻¹. Anal. Calcd for $C_8H_8F_2N_2O_3$: C. 44.05: H. 3.70: N, 12.84. Found: C, 43.98; H, 3.63; N, 12.72. 5-Fluoro-1-(*cis*-3'-fluoro-2',3',4',5'-tetrahydro-2'-furanyl)uracil (51 β): mp 161-163 °C (ethyl acetate-hexane); ¹H NMR (CD₃CN-DMSO- d_6) δ 2.01-2.68 (2 H. m, 4'-H), 3.90-4.40 (2 H, m, 5'-H), 5.25 (1 H, ddd, J = 54.0, 6.0, 3.0 Hz, 3'-H), 5.93 (1 H, ddd, J = 18.0, 3.0, 1.5 Hz, 2'-H). 7.59 (1 H, dd. J = 6.3, 1.5 Hz, 6-H); ¹⁹F NMR (CD₃CN-DMSO- d_6) 167.6 (d. 5-F), 192.0 (m. 3'-F); 1R (KBr) 3500, 1710, 1680, 1265, 1120, 1085 cm⁻¹. Anal. Calcd for $C_8H_8F_2N_2O_3$: C. 44.05; H, 3.70; N, 12.84.

Found: C, 44.06; H, 3.78; N, 12.71. 3-Fluoro-2-isopropoxy-2,3,5,6tetrahydropyran (52) (as a 1.5:1 isomeric mixture): oil; ¹H NMR (400 MHz) δ 1.14–1.36 (6 H. m, CH₃), 1.40–2.11 (4 H, m, 4-H, 5-H), 3.42-3.58 (1 H, m, OCH), 3.74-4.03 (2 H, m, 6-H), 4.32 (dddd, J =48.1, 5.3, 3.1, 3.1 Hz, 3-H for minor product), 4.48 (dddd, J = 48.3, 10.7, 4.6, 3.2 Hz, 3-H for major product), 4.73 (dd. J = 7.0, 3.1 Hz, 2-H for minor product), 4.88 (dd, J = 3.2, 3.2 Hz, 2-H for major product): ¹⁹F NMR (282.2 MHz) 189.1 (d, J = 43.5 Hz for major product), 190.1 (ddm. J = 41.9, 41.9 Hz for minor product); mass spectrum, m/e 162 (M⁺). Anal. Calcd for C₈H₁₅FO₂: C, 59.24; H, 9.32. Found: C, 59.04: H. 9.40. 6-Fluoro-1-methoxy-1-cyclohexene (54): ¹H NMR δ 1.30-2.30 (6 H, m), 3.56 (3 H, s, CH₃), 4.82 (1 H, dm, J = 51 Hz, CHF), 4.90 (1 H, m, 2-H): ¹⁹F NMR 177.2 (m). 6α -Fluoro-4-androsten-17 β -ol-3-one (60 α): mp 161-164 °C (ethyl acetate-hexane); ¹H NMR δ 0.80 (3 H. s, 13-CH₃), 1.20 (3 H, s, 10-CH₃), 3.67 (1 H, t, J = 7.5 Hz, 17-H), 5.12 $(1 \text{ H}, \text{dm}, J = 48.0 \text{ Hz}, 6-\text{H}), 6.08 (1 \text{ H}, \text{m}, 4-\text{H}); {}^{19}\text{F} \text{ NMR} 182.6 (d, 1)$ J = 48 Hz); IR (KBr) 3450 (OH). 1666 (CO) cm⁻¹; mass spectrum, m/e306 (M⁺). Anal. Calcd for $C_{19}H_{27}FO_2 \cdot H_2O$ (monohydrate): C, 70.34; H. 9.01. Found: C. 70.33; H. 8.97. 6β-Fluoro-4-androsten-17β-ol-3-one (60 β): mp 166-168 °C (with dec) (ethyl acetate-hexane); ¹H NMR δ 0.84 (3 H, s, 13-H), 1.30 (3 H, d, J = 1.7 Hz, 10-CH₃), 3.60 (1 H, t, J = 8.0 Hz, 17-H), 4.97 (1 H. dm, J = 49.5 Hz, 6-H), 5.90 (1 H, d, J = 4.8 Hz, 4-H); ¹⁹F NMR 165.0 (t, J = 50 Hz); 1R (KBr) 3500 (OH). 1680 (CO) cm⁻¹; mass spectrum, m/e 306 (M⁺). Anal. Calcd for C₁₉H₂₇FO₂: C, 74.48; H, 8.88. Found: C, 74.41; H, 8.85. 4-Fluoro-5-androsten-17β-ol-3-one (62): mp 164-168 °C (ethyl acetate-hexane); ¹H NMR δ 0.80 (3 H, s. 13-CH₃), 1.27 (3 H, s. 10-CH₃), 3.65 (1 H, t, J = 7.5 Hz, 17-H), 5.52 (1 H, dm, J = 50.0 Hz, 4-H), 5.80 (1 H, m, 6-H); ¹⁹F NMR 205.6 (d, J = 50 Hz); IR (KBr) 3500 (OH), 1735 (CO). 1687 (C=C) cm⁻¹; mass spectrum, m/e 306 (M⁺). Anal. Calcd for C₁₉H₂₇FO₂·¹/₄H₂O: C. 73.40; H, 8.91. Found: C, 73.47; H, 8.90.

Fluorination of Vinyl Esters. General procedure is the same as for the fluorination of aromatics. The reaction conditions are shown in Tables 1X and X and eq 7. 17-Acetoxy-6a-fluoro-4,16-androstadien-3-one (65a): mp 146-148 °C (hexane): ¹H NMR δ 0.95 (3 H, s, 13-CH₃). 1.22 (3 H, s, 10-CH₃), 2.14 (3 H, s, COCH₃), 5.12 (1 H, dm, J = 49.5 Hz, 6-H), 5.53 (1 H, m. 16-H). 6.10 (1 H, br s, 4-H); ¹⁹F NMR 182.6 (d, J = 49.5 Hz); IR (KBr) 1760 (COO). 1680 (CO) cm⁻¹; mass spectrum. m/e 346 (M⁺). Anal. Calcd for C₂₁H₂₇FO₃: C, 72.81; H, 7.86. Found: C, 72.93; H, 7.97. 17-Acetoxy-6 β -fluoro-4,16-androstadien-3-one (65 β): mp 153-158 °C (ethyl acetate-hexane): ¹H NMR δ 1.00 (3 H, s, 13-CH₃), 1.33 (3 H, d, J = 1.5 Hz, 10-CH₃), 2.16 (3 H. s. COCH₃), 5.01 (1 H, dt, J = 49.5, 2.7 Hz, 6-H); ¹⁹F NMR 165.4 (t, J = 49.5 Hz; IR (KBr) 1760 (COO). 1690 (CO) cm⁻¹; mass spectrum m/e 346 (M⁺). Anal. Calcd for C₂₁H₂₇FO₃: C, 72.52; H, 7.99.

Fluorination of Enol Silyl Ethers. General procedure is the same as for the fluorination of aromatics. The reaction conditions are shown in Tables XI-XIII, Scheme III, and eqs 8 and 9. Detailed procedures for 74 and 90 are described below. 16α -Fluoro-1,3,5(10)-estratrien-3-ol-17-one (70): ¹H NMR (CDCl₃—a few drops of DMSO- d_6) δ 0.96 (3 H, s, 13-CH₃), 5.15 (1 H, dm, J = 51.0 Hz, 16-H), 6.53-6.76 (2 H, m, 2-H, 4-H), 7.09 (1 H, d, J = 7.5 Hz, 1-H), 8.57 (1 H, s, OH); ¹⁹F NMR (CDCl₃—a few drops of DMSO- d_6) 191.7 (m). 3-Acetoxy-16 α -fluoro-3,5-androstadien-17-one (72): mp 155-159 °C (ethyl acetate-hexane); ¹H NMR δ 0.94 (3 H, s, 13-CH₃), 1.05 (3 H, s, 10-CH₃), 2.14 (3 H, s, COCH₃), 5.08 (1 H, dm, J = 49.5 Hz, 16-H), 5.40 (1 H, m, 6-H), 5.70 (1 H, br s, 4-H); ¹⁹F NMR 191.3 (m); 1R (KBr) 1750 (CO) cm⁻¹; mass spectrum, m/e 346 (M⁺). Anal. Calcd for C₂₁H₂₇FO₃: C, 72.81; H, 7.86. Found: C, 72.67; H, 7.96. **3-Fluoro-2-dodecanone (79)**: bp 120-125 °C/20 mmHg; ¹H NMR δ 0.73-2.15 (15 H, m), 2.23 (3 H, d, J = 6.0 Hz, CH₃), 4.70 (1 H, dt, J = 51.0, 6.9 Hz, CHF): ¹⁹F NMR 187.9 (m); 1R (neat) 1725 (CO) cm⁻¹; mass spectrum, m/e 174 (M⁺). Anal. Calcd for $C_{10}H_{19}FO$: C, 68.93; H, 10.98. Found: C. 68.92; H. 11.06. Cyclohexyl 1-fluoroethyl ketone (82): bp 100–115 °C/30 mmHg; ¹H NMR δ 1.03–2.00 (10 H. m). 1.47 (3 H, dd. J = 23.4, 6.9 Hz, CH₃), 2.63–3.03 (1 H. m, CH), 4.90 (1 H, dq. J = 49.5, 6.9 Hz, CHF); ¹⁹F NMR 183.7 (dq. J = 49.5, 23.4 Hz); IR (neat) 1720 (CO) cm⁻¹; mass spectrum, m/e 158 (M⁺). Anal. Calcd for C₉H₁₅FO: C, 68.32; H, 9.55. Found: C, 68.11; H, 9.82.

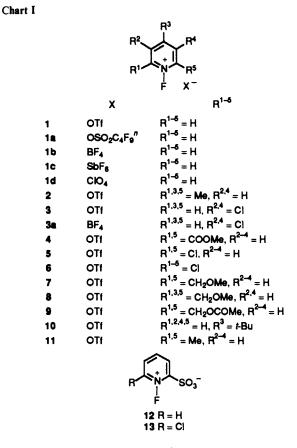
Preparation of 9\alpha-Fluoro-5\beta-androstan-3,11,17-trione (74). A mixture of 307 mg (1.01 mmol) of 5 β -androstan-3,11,17-trione, 0.8 mL (5.7 mmol) of triethylamine, and 0.8 mL (4.14 mmol) of trimethylsilyl triflate in 10 mL of dry toluene was refluxed for 2.5 h under argon atmosphere. The reaction mixture was transferred to a dropping funnel, and the upper layer was separated from the lower layer. The upper toluene layer was washed with saturated aqueous sodium bicarbonate solution and then with water. dried with anhydrous magnesium sulfate, filtered, and evaporated to dryness to give 510 mg of 73. The ¹H NMR analysis showed that 73 was contaminated with small amounts of isomeric enol

trimethylsilyl ethers, and the purity of 73 was about 85%. Tris(trimethylsilyl ether) 73 was used for the next reaction without further purification. To a solution of 510 mg (purity 85%, 0.83 mmol) of 73 in 5 mL of methylene chloride was added 210 mg (0.85 mmol) of 1, and the mixture was stirred for 2 h under argon atmosphere at room temperature. The reaction mixture was poured into water and extracted with methylene chloride. After the extract was stirred with 10% hydrochloric acid for 1 h at room temperature, the organic layer was washed with saturated aqueous sodium bicarbonate solution and then with water, dried with anhydrous magnesium sulfate, filtered, and evaporated. The residue was column chromatographed on silica gel by using a 15:1 mixture of methylene chloride and acetonitrile as an eluent to give 140 mg (51%) of 74, 108 mg (35%) of starting triketone, and 12 mg (4.6%) of other fluorinated steroids. 74: mp 172-174 °C (ethyl acetate-hexane); ¹H NMR (400 MHz) & 0.86 (3 H, s, 13-CH₃), 1.31 (3 H, s, 10-CH₃), 2.42 (1 H, dd, J = 12.4, 1.3 Hz, CH), 2.56 (1 H, dd, J = 19.7, 9.0 Hz, CH),2.86 (1 H. dd, J = 12.4, 6.5 Hz, CH); ¹⁹F NMR 178.9 (d, J = 28.2 Hz); ¹³C NMR 38.30 (d. $J_{F-8-C} = 21.50$ Hz, 8-C), 38.85 (d. $J_{F-10-C} = 18.59$ Hz, 10-C), 98.96 (d. $J_{C-F} = 182.7$ Hz, 9-C), 204.24 (d. $J_{F-11-C} = 28.7$ Hz, 9-C), 204.24 (d. $J_{F-11-C} = 28.7$ Hz. 11-C); IR (KBr) 1710 (CO) cm⁻¹; mass spectrum, m/e 320 (M⁺). Anal. Calcd for C₁₉H₂₅FO₃; C, 71.23; H, 7.86. Found: C, 70.98; H, 8.02.

Preparation of 4-Fluoro-2-oxa-6-exo-[[(tert-butyldimethylsilyl)oxy]methyl]-7-endo-(tetrahydropyranyloxy)-cis-bicyclo[3.3.0]octan-3-one (90). To a solution of 1.20 mL (8.55 mmol) of diisopropylamine in 5 mL of THF cooled at 0 °C was added dropwise 4.87 mL of n-butyllithium-hexane (1.62 mol/L) under argon atmosphere. After stirring for an additional 15 min, the reaction mixture was cooled to -40 °C, and a solution of 2.71 g (7.30 mmol) of 89 in 7 mL of THF was added dropwise to the reaction mixture. After stirring for an additional 20 min, 1.19 mL (9.34 mmol) of chlorotrimethylsilane was added to the solution cooled at -40 °C, and the mixture was stirred for 5 min at -40 °C and then for 30 min at room temperature. The solvent was evaporated below room temperature. Under argon atmosphere, some diethyl ether was added to the residue, and the resulting precipitates were removed by filtration. The filtrate was evaporated to dryness below room temperature to give enol trimethylsilyl ether of 89 as colorless oil. The enol silyl ether was dissolved in 15 mL of methylene chloride, and the solution was added dropwise to a stirred mixture of 2.94 g (8.78 mmol) of 7 and 1.01 g (7.3 mmol) of anhydrous potassium carbonate in 10 mL of methylene chloride at room temperature. After stirring for an additional 15 min, 50 mL of saturated aqueous sodium chloride solution was added to the reaction mixture, and the mixture was extracted with diethyl ether. The extract was washed with saturated aqueous sodium chloride solution, dried with anhydrous magnesium sulfate, filtered, and evaporated. The resulting red oil was column chromatographed on silica gel by using a 9:2:0.4 mixture of hexane, diethyl ether, and methylene chloride as an eluent to give 90 in 65% overall yield as a pale yellow oil. 90: ¹H NMR δ 0.06 (6 H. s, CH₃), 0.89 (9 H, s, t-Bu), 1.40-1.80 (6 H, m), 2.02-3.02 (4 H. m). 4.10-4.26 (1 H, m), 4.60-4.68 (1 H, br s), 5.13 (1 H, dd, J = 52. 3 Hz, CHF), 5.15 (1 H, t, J = 7 Hz); ¹⁹F NMR 179.3 (dd, J =51, 32 Hz), 179.6 (dd, J = 51, 32 Hz); 1R (neat) 1790 (CO) cm⁻¹; mass spectrum, m/e 304 (M+ - 84), millimass 304.1509 (calcd for C14H25F-O4Si, 304.1505).

Conversion of 90 to 4-Fluoro-2-oxa-6-(hydroxymethyl)-7-endohydroxy-cis-bicyclo[3.3.0]octan-3-one (91). Under argon atmosphere. 4 mL of a 3:0.5:1 mixture of acetic acid, THF, and water was added to 270 mg (0.695 mmol) of 90, and the solution was heated at 50 °C for 7 h. After 10 mL of ethyl acetate was added to it, the reaction mixture was adjusted to pH 8 with saturated aqueous sodium bicarbonate solution and extracted with ethyl acetate. The extract was washed with saturated aqueous sodium chloride solution, dried with anhydrous magnesium sulfate, filtered, and evaporated. The resulting pale yellow oil was column chromatographed on silica gel by using a 1:1 mixture of hexane and dicthyl ether as an eluent to give 27.8 mg (21%) of 91 as a pale yellow oil. 91: ¹H NMR (CDCl₃-CD₃CN) δ 2.00-2.50 (3 H, m), 2.50-3.20 (3 H, m), 3.30-3.65 (2 H, m), 4.05-4.35 (1 H, m), 5.10 (1 H, dd, J = 51. 3 Hz, CHF), 5.17 (1 H. dt, J = 6.3 Hz): ¹⁹F NMR (CDCl₃-CD₃-CN) 179.3 (dd, J = 51, 32 Hz); IR (neat) 3400 (OH), 1780 (CO) cm⁻¹; mass spectrum, m/e 191 (M⁺ + 1).

Fluorination of Enamines. Typical Procedure. A solution of 125 mg (0.5 mmol) of N-fluoropyridinium salt 1 in 3 mL of acetonitrile was added to a stirred solution of 180 mg (0.5 mmol) of 3-morpholino-3,5-androstadien-17 β -ol (59a) in 3 mL of methylene chloride cooled at -15 °C under argon atmosphere. The reaction mixture was stirred for 1 h at the temperature, and then the solvent was evaporated by a rotary evaporator. Into the residue, 4 mL of N,N-dimethylformamide and 0.5 mL of concentrated hydrochloric acid were added, and the mixture was stirred for 14 h at room temperature. The reaction mixture was poured into water and extracted with methylene chloride. The extract was washed with aqueous sodium bicarbonate solution and then with water.



dried with anhydrous magnesium sulfate, and filtered. The residue obtained by evaporation of solvent was thin-layer chromatographed on silica gel using a 15:1 mixture of methylene chloride and acetonitrile as an clucnt to give 46% of 4-fluoro-4-androsten-17 β -ol-3-one (75) and 15% of testosterone.

Fluorination of Alkenes. Typical Procedure. To a stirred mixture of 1.26 g (3 mmol) of 6 and 6 mL of acetic acid was added 0.345 mL (3 mmol) of styrene under argon atmosphere at room temperature. Mild exothermic reaction occurred. After stirring for 30 min, the reaction mixture was poured into water and extracted with diethyl ether. The extract was washed with water and then with saturated aqueous sodium bicarbonate solution, dried with anhydrous magnesium sulfate, filtered, and evaporated. The residue was column chromatographed on silica gel by using hexane and then a 10:1 mixture of hexane and diethyl ether as eluents. The reaction conditions are shown in Table XV. Addition product 92 was obtained in 72% yield, and pentachloropyridine was recovered in 70% yield. The structural assignment of product 99 was carried out by analyses of NMR and mass spectra of the mixture, since scparation of 99 from the starting alkene was difficult. 1-Acetoxy-2-fluoro-1-phenylethane (92): bp 190-200 °C/63-65 mmHg; ¹H NMR δ 2.11 (3 H, s, CH₃), 4.50 (2 H, dm, J = 48.0 Hz, CH₂), 6.03 (1 H, ddd, J = 16.8, 6.5, 4.5 Hz, CH), 7.34 (5 H, s, phenyl); ¹⁹F NMR 223.8 (dt, J = 48.0, 16.8 Hz): IR (neat) 1740 (CO) cm⁻¹; mass spectrum, m/e 182 (M⁺). Anal. Calc for $C_{10}H_{11}FO_2$: C, 65.93; H, 6.09. Found: C, 65.69: H. 6.25. **2-Fluoro-1-methoxy-1-phenylethane (93)**: bp 110 °C/25 mmHg, ¹H NMR δ 3.30 (3 H, s, CH₃), 4.0–4.9 (3 H, m, CHCH₂). 7.0–7.6 (5 H, m, phenyl); ¹⁹F NMR 220.5 (td, J = 49.4, 14 Hz); mass spectrum, m/e 154 (M⁺). Anal. Calcd for C₉H₁₁FO: C, 70.11; H, 7.19. Found: C. 70.13; H, 7.26. 1-Ethoxy-2-fluoro-1-phenylethane (94): oil; ¹H NMR δ 1.20 (3H, t, J = 7 Hz, CH₃), 3.50 (2 H, q, J = 7 Hz, OCH₂). 4.0-4.8 (3 H. m. CHCH₂), 7.3-7.4 (5 H. m. phenyl); ¹⁹F NMR 220.3 (m); mass spectrum, m/e 168 (M⁺). Anal. Calcd for C₁₀H₁₃FO: C. 71.41; H, 7.79. Found: C, 71.44; H, 7.77. 1-Acetoxy-2-fluoro-1-phenylpropane (95): oil; for less polar isomer ¹H NMR (400 MHz) δ 1.21 (3 H, dd, J = 23.74, 6.4 Hz, methyl). 2.12 (3 H, s, COCH₃), 4.86 (1 H, ddq, J = 48.11, 6.4, 6.4 Hz, CHF), 5.78 (1 H, dd, J = 15.1, 6.68 Hz, CHOCO), 7.3–7.4 (5 H, m, phenyl); ¹⁹F NMR 181.8 (m); for more polar isomer ¹H NMR (400 MHz) δ 1.29 (3 H, dd, J = 21.83, 6.4 Hz. methyl), 2.15 (3 H. s. COCH₃), 4.89 (1 H, dqd, J = 47.51, 3.85, 6.4 Hz, CHF). 5.83 (1 H, dd, J = 17.7, 3.85 Hz, CHOCO). 7.3-7.4 (5 H. m. phenyl); ¹⁹F NMR 183.8 (m): IR (neat) (as a 1:1 mixture of threo and erythro isomers) 1740 (CO) cm⁻¹; mass spectrum (as a 1:1 mixture of three and erythro isomers), m/e 175, 148. Anal. Calcd for C₁₁H₁₃FO₂: C. 67.33; H. 6.68. Found (as a 1:1 mixture of threo and erythro isomers):

Table II. Fluorination of Phenol with N-Fluoropyridinium Salts

1.00

						product" (%)	ratio
salt ^a	solv	temp ^b (°C)	time (h)	conv ^c (%)	16	17	18	o/p
1	CHCl ₂ CH ₂ Cl	100	24	75	51	18	6	2.8
2*	CHCl ₂ CH ₂ Cl	100	24	75	47	31	3	1.5
3	CH2CI2	refl	5	73	60	18	7	3.3
3a	CH ₂ Cl ₂	refl	24	63	84	10	trace	8.4
4	CH ₂ Cl ₂	rt	18	78	30	24	3	1.3
5	CH ₂ Cl ₂	rt	5	75	37	28	1	1.3
6	CH ₂ Cl ₂	rt	<0.1	90	38	15	7	2.5
7	CHCI ⁵ CH ⁵ CI	100	2	88	50	38	8	1.3
12	снсіўснўсі	refl	1.5	81	55	0	0	infinity
13	CHCl₂CH₂CI	100	49	95	58	0	0	infinity

^a An equivalent amount of salt to a substrate was used. ^bRefl = reflux temperature; rt = room temperature. ^c Determined by GLC. ^d Determined by GLC on the basis of consumed phenol. ^c Under the reaction conditions, a small amount of 2 remained.

Table III. Fluorination of Phenol Derivatives and Naphthols

run	substrate	salt ^a	solv	temp ^b	time (h)	conv ^c (%)	product (yield ^d (%))
1	methyl 4-hydroxybenzoate	3	(CH ₂ Cl) ₂	refl	40	51	methyl 3-fluoro-4-hydroxybenzoate (53)
2	4-chlorophenol	3	$(CH_2CI)_2$	refl	23	54	4-chloro-2-fluorophenol (52)
3	4-nitrophenol	6	CH ₂ Cl ₂	refl	17	89	2-fluoro-4-nitrophenol (73) ^f
4	N.N-phthaloyltyrosine methyl ester (19)	3	CH ₂ Cl ₂	refl	24	74	methyl 3-(3'-fluoro-4'-hydroxyphenyl)-2- phthalimidopropanate (20) (79)
5	estrone (21)	2	$(CH_2CI)_2$	refl	18	64	2-fluorestrone (22) (27), 4-fluorestrone (23) (25)
6	21	7	CH ₂ Cl ₂	refl	18	80	22 (28), 23 (22)
7	methyl 4-methoxylphenylacetate (24)	4	CH ₂ Cl ₂	refl	25	62	methyl 3-fluoro-4-methoxyphenylacetate 25 (47), 29 (31)
8	I-naphthol	1	CH ₂ Cl ₂	refl	22	85	2-fluoro-1-naphthol ^g (42), 4-fluoro-1-naphthol ^g (9), 2,2-difluoro-1(2H)-naphthalenone ^g (5)
9	2-naphthol	3	CH ₂ Cl ₂	rt	26 (0.1) ^e	80	l-fluoro-2-naphthol ^g (84), l,l-difluoro-2(1H)-naphthalenone (26) ^g (11)

^{a,b}See Table 11. ^cCalculated based on the substrates recovered by column chromatography on SiO₂. ^d Isolated yields, which were calculated on the basis of consumed substrates. ^cAlthough the reaction mixture was stirred for 26 h, the reaction finished in 0.1 h. ^fLerman, O.; Yitzhak, T.; Hebel, D.; Rozen, S. J. Org. Chem. 1984, 49, 806. ^gSee 38a in the references.

Table IV. Fluorination of Methyl 4-Hydroxyphenylacetate (27)

27 ·	sat		H ₂ COOCH ₃	, + ○≕(CH ₂ '	000	СН₃
			temp ^b				eld ^ø %)
run	salt ^a	solv	(°C)	time (h)	conv ^c (%)	28	29
1	2	CHCl ₂ CH ₂ Cl	100	54	84	44	0
2	1	CHCl ₂ CH ₂ Cl	100	30	86	41	0
3	3	CH ₂ Cl ₂	refl	48	89	51	0
4	4	CH ₂ Cl ₂	refl	3	79	46	23
5	5	CH ₂ Cl ₂	refl	19.5	81	48	0
6	6	CH ₂ Cl ₂	rt	overnight	100	42	0
7	7	CHCl ₂ CH ₂ Cl	100	1	98	40	8
8	9	CH ₂ Cl ₂	refl	24	76	68	12

ab See Table 11. Based on the recovered 27. Isolated yields which were calculated based on the consumed 27.

C, 67.19: H, 6.78. **1-Fluoro-2-isopropoxy-2-phenylpropane (97)**: bp 140 °C/25 mmHg: ¹H NMR (400 MHz) δ 1.04 (3 H, d, J = 6.1 Hz, CH₃), 1.16 (3 H, d, J = 6.1 Hz, CH₃), 1.67 (3 H, d, J = 2.3 Hz, CH₃), 3.63 (1 H, septet, J = 6.1 Hz, OCH), 4.31 (1 H, dd, J = 47.4, 9.3 Hz, CHF). 4.47 (1 H, dd, J = 48.3, 9.3 Hz, CHF), 7.52–7.27 (5 H, m, phenyl): ¹⁹F NMR 222.0 (t, J = 48 Hz); mass spectrum, m/e 176 (M⁺ – HF). Anal. Calcd for C₁₂H₁₇FO: C. 73.44: H, 8.73. Found: C, 73.31: H, 73.44. **2-Acetoxy-1-fluoro-2-methylpentane (98**): oil; ¹H NMR (400 MHz) δ 0.94 (3 H, t, J = 7.4 Hz, CH₂CH₃), 1.25–1.40 (2 H, m, CH₂CH₃), 1.44 (3 H, s, -CCH₃). 1.63–1.92 (2 H, m, EtCH₂), 2.01 (3 H, s, COCH₃), 4.51 (1 H, dd, J = 47.3, 9.53 Hz, CHF), 4.53 (1 H, dd, J = 47.37, 9.53 Hz, CHF): ¹⁹F NMR 229.2 (t, J = 46.7 Hz): 1R (neat) 1755 (CO) cm⁻¹; mass spectrum, m/e 147 (M⁺ – 15). **3-Fluoro-2-methyl-5-phenyl-1-pentene (99**): ¹H NMR (400 MHz) δ 1.75 (3 H, s, methyl). 1.85–2.15 (2 H, m, PhCH₂), 2.58–2.85 (2 H, m, CH₂CHF). 4.82 (1 H, dd, J = 48.12. 8.19, 4.52 Hz, CHF). 4.95 (1 H, m, vinyl), 5.00 (1 H, d, J = 0.87 Hz, vinyl). 7.0–7.5 (5 H, m, phenyl): ¹⁹F NMR 180.1 (ddd, J = 46.8, 29.6, 17.3 Hz); mass spectrum, m/e 178 (M⁺), millimass 178.1131 (calcd for C₁₂H₁₅F, 178.1158).

Results

Of the N-fluoropyridinium salts synthesized in our previous study,¹⁸ 1, 1a-d, 2, 3, 3a, and 4-13 were used to conduct fluorination and examine the mechanisms involved. Their reactivities toward various substrates are described below.

Fluorination of Aromatics. Table I shows the controlled fluorination of a series of N-fluoropyridinium triflates 1-6 toward equimolar amounts of anisole in a halocarbon solvent to give oand p-fluorinated anisoles 14 and 15. The electrophilic fluorinating power of the triflates was found to dramatically increase in the order, 2 < 1 < 3 < 4 < 5 < 6. It is evident that 2,4,6-trimethyl triflate 2 requires the highest temperature of 147 °C and a long reaction time for fluorination, while pentachloro triflate 6 immediately fluorinates anisole even at room temperature.

The strongest pentachloro salt 6 easily fluorinated an equimolar amount of benzene in methylene chloride solvent for 2 h at reflux temperature to give fluorobenzene in 48% ¹⁹F NMR yield. It did not fluorinate methyl benzoate, a deactivated aromatic, under the same conditions. Naphthalene was more easily fluorinated by 6 (0 °C \rightarrow room temperature, 45 min) to give 50% of 1-fluoronaphthalene along with a trace of the 2-fluoro isomer.¹⁶ 2,6-Bis(methoxycarbonyl) salt 4 was heated in a benzene solution in a sealed tube in a bath at 90 °C for 24 h to give fluorobenzene in 56% ¹⁹F NMR yield but failed to fluorinate an equimolar benzene in a halocarbon solvent.

Tables II and III show the fluorinations of phenol, naphthol, and their derivatives. As expected, activated aromatics such as phenol and naphthol were effectively fluorinated with mild 1. Phenol was vigorously fluorinated by pentachloro salt 6 at room temperature giving an ca. 5:2:1 mixture of o-fluorophenol 16, p-fluoro isomer 17, and 2,4-difluorophenol 18, while p-nitrophenol was moderately fluorinated by 6. There was no ortho selectivity in the fluorination of anisole as shown in Table I, but phenol was preferentially fluorinated at ortho positions. Triflates 1, 3, and 6 gave o/p = 2.5-3.3 and tetrafluoroborate 3a, o/p = 8.4, and counteranion-bound salts 12 and 13 brought about ortho fluorination only. Triflates 2, 4, 5, and 7 showed low ortho selectivity

Table V. Fluorination of Aniline Derivatives

run	substrate	salt ^a	solv	temp ^b (°C)	time (h)	conv ^c (%)	product (yield ^d (%))	ratio o/p
1	acetanilide	4	CH ₂ Cl ₂	refl	48	53	<i>o</i> -fluoride 30 ^{<i>c</i>} (28) <i>p</i> -fluoride 31 ^{<i>f</i>} (23)	1.2
2	acetanilide	5	CH ₂ Cl ₂	refl	43	56	30 (51), 31 (22)	2.3
3	acetanilide	6	CH ₂ Cl ₂	0 → rt"	23	60	30 (58), 31 (16) 2,4-difluoride 32 ^g (6)	3.6
4	phenylurethane	3	(CH ₂ Cl) ₂	refl	5.5	62	o-fluoride 33 ^k (60) p-fluoride 34 ⁱ (23) 2,4-difluoride 35 ^j (6)	2.6
5	phenylurethane	4	CH ₂ Cl ₂	refl	32	68	33 (47), 34 (32), 35 (5)	1.5
6	phenylurethane	6	CH ₂ Cl ₂	$0 \rightarrow rt^n$	5	82	33 (53), 34 (21), 35 (13)	2.5
7	phenylurethane	7	(CH ₂ Cl),	refl	67	85	33 (53), 34 (27), 35 (9)	2.0
8	phenylurethane	9	CH ₂ Cl ₂	refl	8	82	33 (47), 34 (29), 35 (9)	1.6
9	phenylurethane	13	(CH ₂ Cl),	refl	72	84	33 (73), 34 (6), 35 (3)	12
10	p-tolylurethane	3	CH ₂ Cl ₂	refl	38	56	2-fluoride ^k (71)	
11	p-fluorophenylurethane	6	CH ₂ Cl ₂	0 → rt″	22	79	2,4-difluoride ¹ (68)	
12	2,4-difluorophenylurethane	6	CH ₂ Cl ₂	0 → rt"	22	74	2,4,6-trifluoride ^m (17)	

^{a,b} Sec Table II. ^c Based on recovered substrates. ^d Isolated yields based on the consumed substrates. ^eo-Fluoroacetanilide. ^fp-Fluoroacetanilide. ^s2,4-Difluoroacetanilide. ^ko-fluorophenylurethane. ^fp-fluorophenylurethane. ^f2,4-Difluorophenylurethane. ^k(2-Fluoro-4-methylphenyl)urethane. ^f2,4-Difluorophenylurethane. ^m2,4,6-Trifluorophenylurethane. ^mThe reaction mixture was stirred on an ice bath for 15-30 min and then stirred at room temperature.

 Table VI.
 Reaction of Sodium Salt 36 of Diethyl Phenylmalonate

 with N-Fluoropyridinium Triflates

PhC ⁻ (COOEt) ₂ Na ⁺	salt	$PhCF(COOEt)_2 + byproduct$	
36	rt, 30 min	37	

run	saltª	solv	yield of 37 ^b (%)	byproduct (yield ^b (%))
1	1	THF	2	
2	10	THF	8	Ph 38 (11) +Bu C(COOEt) ₂
3	11	THF	43	Ph 39 (34) Ph-C(COOE:) ₂ CH ₃
4 5 6	2 2 2	THF DMF	83 85	40 (5) none none
6 7	2 8	DMSO DMSO	82 87°	none none

"See Table II. "Isolated yields. ""F NMR yield.

(o/p = 1.5-1.3). 2,4,6-Trimethyl salt 2 fluorinated estrone 21 to give a 1.1:1 mixture of the 2-fluoro isomer 22 and the 4-fluoro isomer 23 in 52% yield (run 5 in Table III). 2,6-Bis(methoxymethyl) salt 7 fluorinated 21 in better conversion yield (run 6 in Table 111).

Table IV shows the fluorination of methyl *p*-hydroxyphenylacetate (27). Salts 4, 7, and 9 each having two bulky α -substituents produced *p*-fluoroquinone 29 in addition to *o*-fluoro isomer 28, while the other salts 1, 2, 3, 5, and 6 gave 28 only. Run 7 in Table III shows the fluorination of the hydroxy-protected 24 with 4 to continue to produce a mixture of 25 and 29, the latter being produced at a somewhat higher proportion.

It follows from the above findings that the selective ortho fluorination of the tyrosine derivative **19** occurs by 3,5-dichloro salt **3** (run 4 in Table III). As a protective group of the amino group, phthaloyl or alkoxycarbonyl functions well, while acetyl and trifluoroacetyl are not suitable. The acetyl groups appeared to decompose **3**.

Table V shows the fluorination of aniline derivatives. Salts 4-6 fluorinated acetanilide, while 3,5-dichloro salt 3 could not. More

reactive phenylurethane was fluorinated well with 3 and more easily with 4 or 6 in better conversion yields. 2,6-Bis(acetoxymethyl) salt 9 fluorinated phenylurethane much more easily than 2,6-bis(methoxymethyl) salt 7, thus demonstrating its greater power. The results of runs 11 and 12 clearly show that powerful pentachloro salt 6 can be used for the preparation of polyfluorinated aromatics, which so far has been difficult with known electrophilic agents.

In regard to ortho selectivity, o/p ratios in the fluorination of phenylurethane varied according to N-fluoropyridinium salt structure, as evident from Table V. Counteranion-bound salt 13 showed extremely high ortho selectivity, while 4, 7, and 9, in which movement of the N-F moiety is rather restricted, indicated low ortho selectivity.

A heteroaromatic, 1-benzyl-2-(ethoxycarbonyl)indole, underwent fluorination with mild 2 in methylene chloride under reflux temperature for 1 day to give 1-benzyl-2-(ethoxycarbonyl)-3fluoroindole in 60% yield (conversion yield 89%). Similarly, 2,3-dimethyl-1-phenyl-3-pyrazolin-5-one (antipyrine) was fluorinated with 2 to give 4-fluoroantipyrine²² in 38% yield (conversion yield 87%). However, furan, pyrrole, N-benzylpyrrole, ethyl 2-thienylacetate, or methyl 2-thiophenecarboxylate could not be fluorinated with 2, 1, or 4.

Fluorination of Carbanions. 2,4,6-Trimethyl salt 2 fluorinated *n*-dodecylmagnesium chloride at 0 °C to give *n*-dodecyl fluoride^{6b} in 75% yield, while 1, 3, 4, or 11 failed to do so. To determine the specificity of 2, its reactions and those of related *N*-fluoropyridinium salts 1, 8, 10, and 11 with sodium salt 36 of diethyl phenylmalonate were studied, and the results are shown in Table VI. Salt 2 and 2,4,6-tris(methoxymethyl) salt 8 each afforded only a fluoro product 37^{14a} in high yield, while 1, 10, and 11, in which the α - and/or γ -positions of the pyridine ring are not substituted, gave byproducts 38, 39, and 40, respectively. This shows that the specific effectiveness of 2 may possibly arise from the blocking effect of the α - and γ -positions by three methyl groups rather than the mildness of 2.

In Table VII are given examples of the fluorination of carbanions with 2. Salt 2 fluorinated alkyl or aryl Grignard reagents but not the corresponding organolithium compounds. The sodium salts of various active methylene compounds were fluorinated well as can be seen from Table VII. It is of interest that the sodium salt of diethyl fluoromalonate, on treatment with 2, gave diethyl difluoromalonate in low yield, while the corresponding chloromalonate salt was fluorinated well to give the chlorofluoromalonate ester in high yield (run 9).

Lewis Acid-Catalyzed Fluorination of Active Methylene Compounds. Lewis acids accelerated the slow fluorination rates of active methylene compounds themselves with 2,4,6-trimethyl salt 2. While treatment of ethyl oxocyclopentanonecarboxylate (42) with 1 equiv of 2 in 1,2-dichloroethane solvent at 60 °C for 48 h gave only a 31% yield of the fluoro product 41^{22} along with a

Table VII.	Fluorination of	Carbanions wit	h N-Fluoro-2,4	,6-trimethylpyridinium	Triflate (2)
------------	-----------------	----------------	----------------	------------------------	--------------

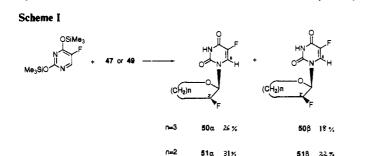
run	carbanion ^a	solv	temp ^b (°C)	time (h)	product	yield' (%)
1	n-C12H25MgCl	Et ₂ O	0	0.5	n-C12H25F	75
2	PhMgCl	TĤF	0	0.5	PhF	58
3	CH ₂ (CH ₂) ₂ COC ⁻ COOEtNa ⁺	THF	0 → rt	0.3	CH ₂ (CH ₂) ₂ COCFCOOEt (41) ⁷	86
4 ^d	Na ⁺⁻ CH(COOEt) ₂	THF	0	0.1	FCH(COOEt) ₂	73
5	$Na^+MeC^-(COOEt)_2$	THF	0	0.2	MeCF(COOEt) ₂ ^g	78
6	CH ₂ COC ⁻ (CH ₃)COCH ₂ Na ⁺	THF	rt	1	CH ₂ COCF(CH ₃)COCH ₂	44
7	$Na^+PhC^-(CN)_2$	THF	0 → rt	0.2	PhCF(CN) ₂	71
8*	Na ⁺ PhSO ₂ C ⁻ HCOOEt	THF	0	0.2	PhSO ₂ CFHCOOEt	49
	-				PhSO ₂ CF ₂ COOEt	4
9	Na ⁺ ClC ⁻ (COOEt) ₂	THF	0	0.2	$CICF(COOEt)_2$	86

^a An equivalent amount of a carbanion to 2 was used except for run 3 where 0.91 equiv amount of the carbanion was used. ^bSee in Table 11. ^c Isolated yields except for run 1 (GLC yield) and run 2 (¹⁹F NMR yield). The yields were calculated based on the used amounts of substrates. ^dA small amount of diethyl difluoromalonate was detected as another product. ^ePhSO₂CH₂COOEt was recovered in 41% yield. ^fSee ref 23. ^gSee ref 14a.

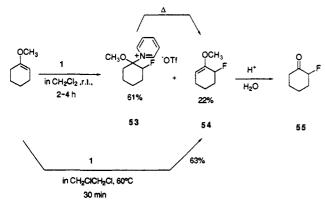
Table VIII. Lewis Acid-Catalyzed Fluorination of Active Methylene Compounds with N-Fluoro-2,4,6-trimethylpyridinium Triflate (2)

runª	substrate	equiv of 2 ^b	Lewis acid (equiv) ^b	temp (°C)	time (h)	product	yield ^c (%)
1 <i>ª</i>	42	1	ZnCl ₂ (0.4)	60	18	41	67
2	CH ₂ (COPh) ₂ 43	2	$ZnCl_2(0.4)$	60	18	$CF_2(COPh)_2$ 44	88
3	CH ₁ COCH ₂ COOEt	1	$ZnCl_{2}(0.4)$	60	24	CH ₃ COCFHCOOEt ^e	69
						CH ₁ COCF ₂ COOEt	12
4	CH ₃ COCH ₂ COOEt	2	$ZnCl_{2}$ (0.4)	60	12	CH ₁ COCFHCOOEt ^e	32
			- •			CH ₁ COCF ₂ COOEt	64
54	CH ₂ (COOEt) ₂	1	$ZnCl_{2}(0.4)$	60	24	CFH (COOEt) ₂	38
6 ^d	CH ₂ (COOEt) ₂	2	$ZnCl_{2}(0.4)$	60	48	CFH(COOEt) ₂	80
7ª	CH ₂ (COOEt) ₂	2	$AlCl_1(0.4)$	80	24	CFH(COOEt)	19
						$CF_2(COOEt)_2^{\tilde{f}}$	76

^a CH₂ClCH₂Cl was used as a solvent. ^b Equivalency to the substrates. ^{c19}F-NMR yields except for run 2 (isolated yield). They were calculated based on the used amounts of the substrates. ^d The ¹⁹F-NMR spectra of the resulting reaction mixtures showed that 0.19, 0.63, 1.04, and 0.25 equivalent amounts of **2** remained intact in run 1, 5, 6, and 7, respectively. ^d See ref 23. ^f See ref 41.



Scheme II



41% recovery of 2, the addition of 0.4 equiv of zinc chloride gave 67% of the product 41 even after 18 h with 19% recovery of 2. $CH_2CH_2CH_2COCH(COOEt) \Rightarrow$

$$\frac{42}{CH_2CH_2CH_2C(OH)} \xrightarrow{2, \text{ Lewis acid}} 41 (1)$$

(22) Hesse, R. H. Isr. J. Chem. 1978, 17, 60.

Table VIII summarizes the results of $ZnCl_2$ - and $AlCl_3$ -catalyzed fluorination with 2. In the case of the $ZnCl_2$ catalyst, β -diketone 43 was treated with 2 equiv of 2 to produce difluoro product 44 in 88% yield (run 2), while diethyl malonate gave only the monofluoro product (80%) even when treated with 2 equiv of 2 (run 6). In the latter reaction, 1.04 equiv of 2 remained. The β -keto ester yielded a 1:2 mixture of mono- and difluoro products (run 4). The strong Lewis acid AlCl₃ was capable of difluorinating the malonate. A 76% yield of the difluoromalonate (run 7) was thus possible. This product has been difficult to obtain by the anion method mentioned above.

Equation 2 shows the more reactive 3,5-dichloro salt 3 to smoothly fluorinate the β -diketone 43 in the absence of a Lewis acid. However, the even more powerful 2,6-dichloro salt 5 could not fluorinate the malonate without a Lewis acid.

$$43 \xrightarrow{3 \text{ (1 equiv)}} \text{PhCOCHFCOPh} + 44 \qquad (2)$$

Fluorination of Enol Alkyl Ethers. In eq 3, 1 reacts with dihydropyran 46 in methylene chloride at reflux temperature to give the addition product 47 in 86% yield. This product was an ca. 1:1 mixture of trans and cis isomers. Dihydrofuran 48 was successfully fluorinated in the presence of a catalytic amount of pyridine (2 mol %) to give a similar addition product, 49, in 73% yield (eq 4).

$$\begin{array}{c} CH_{2}CH_{2}CH_{2}CH = CH & 1 \\ \hline \text{in } CH_{2}CI_{2}, \text{ reflux, 7 h} \\ \hline \textbf{46} (1.4 \text{ equiv}) \\ CH_{2}CH_{2}CH_{2}CHFCHN^{+}C_{5}H_{5}^{-}OTf (3) \\ \hline \textbf{47} (86\%) \end{array}$$

$$\begin{array}{c} CH_2CH_2CH == CH & \xrightarrow{\text{in } CH_2CI_2, \text{ reflux, 8 h}} \\ \hline 48 (1.2 \text{ equiv}) & \text{pyridine (2 mol \%)} \\ CH_2CH_2CH_2CHFCHN^+C_5H_5^-OTf (4) \\ \hline 49 (73\%) \end{array}$$

run	salıª	solv.	temp ^b (°C)	time (h)	yield of 55 (%) ^c
1	1	CH ₁ CN	refl	14	30
2ª	2	CH ₃ CN	refl	24	<20
3	7	$(CH_2Cl)_2$	refl	5	73

^{a,b} See Table 11. ^{c19}F-NMR yields based on the used amount of 67. ^d The reaction did not finish.

 Table X. Stereoselective Fluorination of Steroid 57 with

 N-Fluoropyridinium Salts

run	salt ^a	solv	temp ^b	time (h)	yield ^c (%) 61a + 61ß	ratio 61α/61β
1	1	CH ₂ Cl ₂	refl	16	72	1/2
2	2	CH ₂ Cl ₂	refl	46	55	1/8.5
3	7	CH ₂ Cl ₂	rt	52	52	1/7

^a An equivalent amount of sall to 57 was used. ^b See Table 11. ^c Isolated yields.

Pyridine appeared to have the role of protecting acid-labile dihydrofuran, since in its absence a dark reaction mixture was obtained, but 1 remained. Since 47 and 49 could not be obtained in pure form due to their oily quality, they were converted to 5-fluorouracil derivatives 50α , 50β , 51α , and 51β which were completely characterized. The α - or β -configuration assignment of the fluorine atom was determined from the coupling constant of 6-H and 2'-F. Coupling constant 1.5 Hz was observed in 50β and 51β , while the corresponding coupling in 50α and 51α could not be observed.

Dihydropyran 46 reacted with the strongest pentachloro salt 6 in 2-propanol solvent in the presence of 1 equiv of 2-fluoropyridine as an acid trap, giving a 1.5:1 mixture of trans and cis or cis and trans isomers of the solvent addition product 52 in 39% yield, as shown in eq 5.

46 $\frac{\frac{6}{2 \cdot \text{fluoropyridine (1 equiv)}}{\text{in 2-propanol, 5 °C \rightarrow rt, 1 h \rightarrow 28 h}} \underbrace{CH_2CH_2CH_2CHFCHOCH(CH_3)_2}_{\text{52 (39\%)}} (5)$

Scheme II shows 1-methoxy-1-cyclohexene, a different type of enol alkyl ether, to react smoothly with 1 at room temperature to give two products in 22 and 61% yields, as determined by ¹⁹F NMR of the reaction mixture.

The minor product was assigned as allyl fluoride derivative 54 by spectral analysis of the isolated product. The major product with a signal at 195 ppm in the ¹⁹F NMR was converted to the minor product 54 by heating and thus tentatively assigned as the addition product 53. This reaction at elevated temperature directly gave 54 alone in 63% yield, which subsequently was easily acid-hydrolyzed to give α -fluoroketone 55.^{5b}

Conjugated enol ether 56, derived from the corresponding α,β -unsaturated keto steroid, gave a 1:1 mixture of 6- and 4-fluoro steroids 60 and 62 (eq 6). Product 60 was a 2:3 mixture of 6α - and 6β -isomers 60α and 60β ; 62 was a stereoisomer but whose configuration was not determined. In this reaction, 16% of the starting α,β -unsaturated keto steroid was recovered.

56
$$\xrightarrow{1}_{\text{in CH}_2\text{Cl}_2, \text{ rt, 30 min}} \xrightarrow{H^+}_{\text{H}_2\text{O}}$$
 60 α,β (26%, $\alpha/\beta = 2/3$) + 62 (27%) (6)

Fluorination of Vinyl Esters. Table IX shows the fluorination of 1-cyclohexenyl acetate (76) with 1, 2, and 7, to give 2fluoroketone 55. Salt 1 did not react with this compound at 40 °C and decomposed at elevated temperature. Salt 2 was too weak to fluorinate 76 and trended to decompose at high temperature. The instability may possibly have been due to the acidic α -protons or acidic α -methyl protons of these salts. A certain amount of 2-(fluoromethyl)-4,6-dimethylpyridine, a decomposition product from 2,¹⁸ could actually be detected in the ¹⁹F NMR spectrum of the reaction mixture. It was anticipated that 2,6-bis(methoxymethyl) salt 7 would have sufficient stability and fluorinating

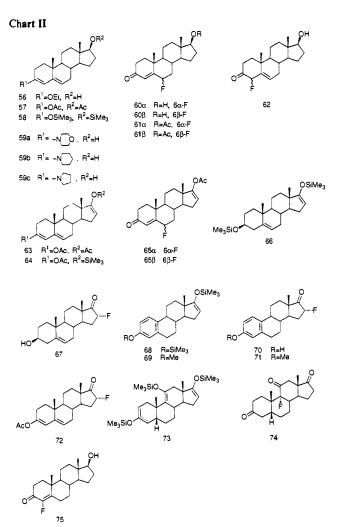


Table XI. Fluorination of 1-(Trimethylsiloxy)cyclohexene (77) with *N*-Fluoropyridinium Salts Having Different Counteranions in Different Solvents

run	salt ^a	solv	temp ^b	time (h)	yield of 55 (%)
1	1	CH ₂ Cl ₂	rt	7	87°
2	1	CH ₃ CN	rt	15	83 ^d
3	1	THÉ	rt	24	0 ^{<i>d</i>.<i>e</i>}
4	1a	CH ₂ Cl ₂	rt	5	69 ^c
5	1b	CH ₂ Cl ₂	rt	72	trace ^c
6	1b	CH ₂ Cl ₂	refl	6	41°
7	1b	CH ₃ CN	rt	15	54 ^d
8	1c	CH ₂ Cl ₂	refl	8	23°
9	1c	CH ₃ CN	rt	20	80 ^d
10	1d	CH ₂ Cl ₂	refl	19	0 ^{c.e}
11	1d	CH ₃ CN	rt	20	83 ^d

^{a,b}See Table 11. ^cGLC yields based on the used amount of 77. ^d ¹⁹F-NMR yields based on the used amount of 77. ^cNo reaction occurred.

power since the methoxy-substituted α -methyl protons should be difficult to be deprotonated and the electron-withdrawing methoxy group should enhance the reactivity. Salt 7 was found to smoothly react with 76 to give fluoroketone 55 in good yield (run 3, Table IX). The stronger N-fluoropyridinium salts were not suitable for the preparation of the acid-labile α -fluoroketones since they caused the reaction mixture to become strongly acidic.

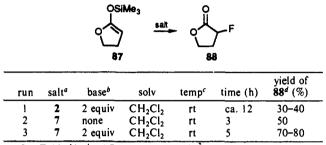
In Table X, however, a conjugated vinyl acetate **57** smoothly reacts with 1 under mild conditions to give an ca. 1:2 mixture of 6α - and 6β -fluoro steroids $61\alpha^{24}$ and $61\beta^{24}$ in 72% total yield. The regioselectivity of 6β -fluorination increased with the bulkiness of the *N*-fluoropyridinium salt used. Bulky 2,4,6-trimethyl salt **2** and 2,6-bis(methoxymethyl) salt **7** produced 61β with high stereoselectivity as shown in Table X.

Table XII. Fluorination of Enol Silvl Ethers with N-Fluoropyridinium Triflate (1)

run	enol silyl ether ^a	solv	temp ^b	time (h)	product (yield ^c (%))
1	$CH_3(CH_2)_6C(OSiMe_3) = CH_2 78$	CH ₂ Cl ₂	refl	3	CH ₃ (CH ₂) ₅ CHFCOCH ₃ 79 (42)
2	$CH_3(CH_2)_5CH = C(OSiMe_3)CH_3 80$	CH ₂ Cl ₂	refl	3	79 (58)
3	$c-C_6H_{11}C(OSiMe_3) = CHCH_3 81$	CH ₂ Cl ₂	refl	10	<i>c</i> -C ₆ H ₁₁ COCHFCH ₃ 82 (61)
4 ^d	58	CH ₂ Cl ₂	rt	1	60α (10), 60β (31), 62 (18)
5	64	CH ₂ Cl ₂	refl	1	72 (54)
6 ^d	66	CH ₂ Cl ₂	refl	1	67° (43)
74	68	CH ₂ Cl ₂	refl	1	70 (50)
8	69	CH ₂ Cl ₂	rt	16	71 (78)
94	73	CH ₂ Cl ₂	rt	2	74 (51)

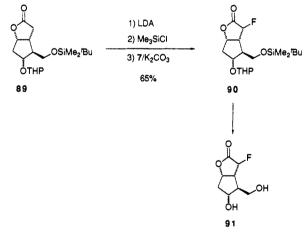
^a An equivalent amount of an enol silyl ether 10 1 was used. ^bSee Table 11. ^c Isolated yields. ^dAcid hydrolysis was carried out after fluorination. See ref 6b.

Table XIII. Fluorination of 4,5-Dihydro-2-(trimethylsiloxy)furan (87)



^e See Table	11. ^b 2.6-Di-tert-butylpyridine was used as a base. ^c See	
b in Table 11.	^d ¹⁹ F-NMR yields based on the used amount of 87.	

Scheme III



In eq 7, steroid 63, having two reactive conjugated and nonconjugated vinyl acetate moieties, was treated with 1 equiv of 1, to give 6-fluoro isomers 65α and 65β through reaction with the former moiety only, judging from the marked difference between 76 and 57.

$$63 \xrightarrow{1} 65\alpha, \beta \ (51\%, \ \alpha/\beta = 1/2)$$
(7)

Fluorination of Enol Silyl Ethers. Enol trimethylsilyl ether 77 of cyclohexanone reacted smoothly with 1 in methylene chloride at room temperature to give α -fluoroketone 55 in good ¹⁹F-NMR The reaction rates depended on fluorinating power. yields. Powerful 3 reacted in only less than 2 h, while 1 and 2 required 7 and 10 h, respectively.

In this fluorination, counteranion and solvent effects were examined by using N-fluoropyridinium salts having different counteranions. The results are summarized in Table XI. Triflate 1 reacted smoothly with 77 in methylene chloride while 1 failed to do so in tetrahydrofuran (THF) even after 24 h. In methylene chloride, nonafluorobutanesulfonate 1a reacted essentially the same as triflate 1, but tetrafluoroborate 1b. hexafluoroantimonate 1c. and perchlorate 1d reacted only very slightly or not at all. But in acetonitrile 1 and 1b-d all reacted at nearly the same rates, giving product 55 in almost the same good yields. The reaction time (15-20 h) in each case, however, was longer than that (7

Table XIV.	Fluorination of	Enamines	59a-c	with
N-Fluoropyr	idinium Salts			

	59a-c in CH ₂ Cl ₂	-CH3CN, -15 °C	$\rightarrow \xrightarrow{H_2O} 75$
run	enamine ^a	salt	yield (%) of 75 ^b
1	59a	1	46
2	59a	2	54
3	59b	1	22
4	59b	2	31
5	59c	1	7
6	59c	2	13

"An equivalent amount of salt to an enamine was used. "Isolated viclds.

h) of triflate 1 in methylene chloride. Thus, the apparent reactivity of N-fluoropyridinium salts varied depending on their counteranions and solvents used.

Reactive conjugated enol silvl ether 58 reacted with 1 more quickly than nonconjugated 77. Yields of products 6α -, 6β -, and 4-fluoro steroids 60α , 60β , and 62 were 10, 31, and 18%, respectively (run 4 in Table XII). 4-Fluoro isomer 62 was a stereoisomer, but no determination was made of its configuration.

Triflate 1 could be effectively used for the regioselective fluorination of the enol silvl ether portion of steroids possessing other potentially reactive sites. As evident from Table XII, 1 reacted exclusively at the enol silyl ether moieties of steroids 64, 66, 68, and 69 which possessed other moieties such as an activated conjugated vinyl ester, a double bond, an activated aromatic ring, a hydroxyl group, or the equivalent in one molecule.

The obtained 16α -fluoro steroid 71^{25} was shown to be contaminated by a small amount of 16β -fluoro isomer by 400-MHz ¹H-NMR analysis. In this reaction, 11% of the starting keto steroid was recovered, and 12% of 2-pyridyl triflate, a decomposition product²⁶ of 1, was obtained.

The reaction of an acyclic terminal enol silyl ether 78 with 1 gave an unexpected product, a rearrangement fluoro product, 79, in 42% yield, the same as that from the isomeric internal enol silyl ether 80. which gave 79 in 58% yield, as shown in Table XII. But, an internal enol silvl ether 81 gave the expected product 82 not a rearrangement product. The NMR spectrum of the reaction mixture obtained by the reaction of 1 with 2 equiv of the terminal silyl ether 78 in deuteriomethylene chloride indicated internal silyl ether 80 to be formed in the reaction mixture, and thus there is the possibility that inactive terminal 78 isomerized to the thermally stable but reactive internal 80, which gave the rearrangement product 79. Reactive 81 was fluorinated by 1 before isomerizing to the corresponding trisubstitued enol silyl ether.

As shown in run 9 in Table XII, 73, having one trialkylated and two dialkylated enol silvl ether moieties in the same molecule and prepared from the corresponding triketo steroid, was treated with 1 equiv of 1 to give almost exclusively 9α -fluoro steroid 74 in 51% yield (78% based on recovered starting triketo steroid). The combined yield of the other fluorinated products was only 4.6%. Thus by 1, the trialkylated moiety can be clearly distin-

(26) Umemoto, T.; Tomizawa, G. Tetrahedron Lett. 1987, 28, 2705.

⁽²³⁾ Lerman, O.; Rozen, S. J. Org. Chem. 1983, 48, 724.
(24) Hesse, R. H. Isr. J. Chem. 1978, 17, 60.
(25) Patrick, T. B.; Mortezania, R. J. Org. Chem. 1988, 53, 5153.

Table XV. Reaction	of Alkenes with	N-Fluoropentachlorop	yridinium Triflate (6)
--------------------	-----------------	----------------------	------------------------

run	alkene ^a	base ^b	solv	temp ^c	time	product	yield ^d (%)
1	PhCH=CH ₂	none	AcOH	rt	1 h	PhCH(OAc)CH ₂ F 92	72
2	PhCH=CH ₂	none	AcOSiMe ₁	rt	3 days	92	56
3	PhCH=CH ₂	none	MeOSiMe ₁	rt	5 days	PhCH(OMe)CH ₂ F 93	54
4	PhCH=CH ₂	none	EtOSiMe,	rt	18 days	PhCH(OEt)CH ₂ F 94	29
5	PhCH=CHCH ₃ (trans)	none	AcOH	rt	20 min	$PhCH(OAc)CHFCH_3$ 95 (threo/erythro = 1)	80
6	$PhCH = CHCH_3$ (trans/cis = 1)	none	AcOH	rt	l h	95 $(threo/erythro = 1)$	80
7	PhC(ĆH₁)—ĆH₂	none	AcOH	rt	5 min	$PhC(CH_2F) = CH_2 96$	25*
8	PhC(CH ₁)=CH ₂	none	Me ₂ CHOH	rt	10 min	PhC(CH ₁)(OCHMe ₂)CH ₂ F 97	70e
9	$PhC(CH_3) = CH_2$	Α	CH ₂ Cl ₂	rt	5 min	96	73e
10	$Me(CH_2)_2C(CH_3) = CH_2$	Α	AcŌH	rt	30 min	Me(CH ₂) ₂ C(CH ₃)(OAc)CH ₂ F 98	28
11	$Me_2C = CH(CH_2)_2Ph$	В	THF	rt	10 min	CH ₂ =(ĈH ₃)CCFH(CH ₂) ₂ Ph 99	57

^a An equivalent amount of 6 to a substrate was used. $^{b}A = 2$ -fluoropyridine. B = 2,6-di-tert-butylpyridine. An equivalent amount of the base was used. See b in Table 11. d Isolated yields, unless otherwise noted. The yields were calculated based on the used amounts of alkenes. "¹⁹F-NMR yields.

guished from the two dialkylated moleties. The reaction of 73 with bulky 2,4,6-trimethyl salt 2, however, did not produce 74.

Ketene monosilyl acetal 83 and disilyl acetal 85 reacted smoothly with 1 or 2 to give α -fluoro ester 84^{5b} and α -fluoro carboxylic acid 86^{5b} in good yields. Acid 86 was isolated as a methyl ester in 68% yield following treatment with diazomethane.

PhCH=C(OEt)(OSiMe₃)
$$\xrightarrow{\text{in CH}_2Cl_2, \text{ rt, 2 h}}{1, 2}$$
 PhCHFCOOEt (8)
83 (65%, 71%)

PhCH=C(OSiMe₃)₂
$$\xrightarrow{\text{in CH}_2Cl_3, \text{ rt. 2 h}}_{2}$$
 PhCHFCOOH (9)
85

However, cyclic ketene silyl acetal 87 derived from γ -lactone led to different results as shown in Table XIII. A high yield of the expected α -fluoro lactone 88²⁷ was obtained following its reaction with 2,6-bis(methoxymethyl) salt 7 in the presence of two equimolar amounts of 2,6-di-tert-butylpyridine as a neutralizing agent (run 3). This technique using 7 is a useful method for preparing α -fluoro analogue 90 of the Corey lactone 89,²⁸ an important synthetic intermediate for prostaglandins^{3d} (Scheme 111). Lactone 89 was converted to a ketene silvl acetal, which was then treated with 7 in the presence of potassium carbonate as the neutralizing agent to give fluoro lactone 90 in 65% overall yield. The resulting lactone 90 was found to be a stereoisomer by NMR analysis of the derived 91, but the configuration at the fluorine atom was not determined.

Fluorination of Enamines. Emanies 59a-c were fluorinated with mild 1 or 2 at low temperature and hydrolyzed, giving 4-fluoro product 75²⁹ only in different yields. As seen in Table XIV, the yields varied greatly according to the enamine used. The best yields were obtained with morpholine enamine 59a and 2 in combination.

Fluorination of Alkenes. The most powerful 6 has sufficient reactivity to fluorinate alkenes, while mild 1 or others do not. As shown in Table XV, styrene was easily fluorinated by 6 in acetic acid at room temperature to give the fluoro acetoxy addition product 92 in 72% yield (run 1). trans- β -Methylstyrene and a 1:1 mixture of *trans*- and *cis*- β -methylstyrene gave the same 1:1 mixture of three and erythro adducts 95 in the same yields (runs 5 and 6). The same treatment of α -methylstyrene did not give the corresponding addition product but α -fluoromethylstyrene (96)³⁰ in 25% yield (run 7). The use of 2-propanol as a more nucleophilic solvent gave adduct 97 in 70% yield (run 8). The elimination product $\tilde{96}$ was obtained in good yield by reaction in a nonnucleophilic solvent such as methylene chloride in the presence of 2-fluoropyridine as an acid trap (run 9). 2-

Methyl-1-pentene was fluorinated in acetic acid in the presence of 2-fluoropyridine to give adduct 98 in 28% yield (run 10). The fluorination of 1- and 2-octene under various conditions was attempted but without success. A multisubstituted ethylene, 4-methyl-1-phenyl-3-pentene, was smoothly fluorinated by 6 in THF in the presence of 2,6-di-tert-butylpyridine as an acid trap to give allyl fluoride derivative 99 in good yield (run 11). Although methanol and ethanol are unsuitable as solvents since they decomposed 6, their trimethylsilyl ether solvents provided the corresponding addition products 93 and 94 in moderate yields (runs 3 and 4).

Discussion

Fluorinating Power. The controlled fluorination of a series of N-fluoropyridinium triflates clearly showed variation in fluorinating power due to the electronic nature of the substituents on the ring. The power of fluorination increased as the electron density of the positive nitrogen sites decreased, this being correlated to the pK_a values of the corresponding pyridines. The results of the N-F ¹⁹F NMR analyses in the previous study¹⁸ showed N-F chemical shifts to be correlated to pK_a values except in the case of α -substituents containing a heteroatom(s).

Fluorinating power also changed according to substituents on α -methyl groups. 2,6-Bis(acetoxymethyl) salt 9 having an acetoxy substituent on the α -methyl was stronger than 2,6-bis(methoxymethyl) salt 7 having a methoxy substituent, as indicated in Tables IV and V. It is thus evident that activation occurs via σ -bonds, which is in accordance with variation in the pK_a values of pyridines.

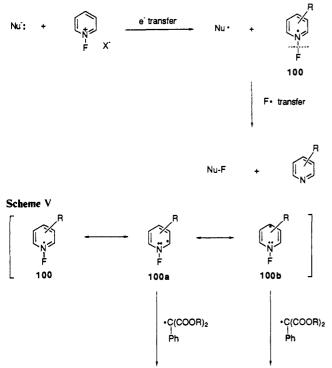
The most electron poor N-F salt 6 can fluorinate olefins or nonactivated aromatics such as benzene, while salts with relatively more electron density were unable or could do so only with difficulty. Salt 2 with the greatest electron density fluorinated easily oxidizable heteroaromatics such as the indole derivative and antipyrine and enamines 59, giving fluorinated products in better yields, while with salts with poorer electron density, tar product quantities were greater. Electron-rich N-benzylpyrrole could no longer be fluorinated even by 2 but gave only tars.

As seen from Table XI, the power of a N-fluoropyridinium salt also varied according to the solvent used. While a nonpolar solvent such as methylene chloride increased this power, a polar solvent such as acetonitrile considerably lessened the fluorination rate of 1. THF as a strongly coordinating solvent completely inhibited fluorination. This was due to the effective positive charge at the N-F moiety induced by solvent molecules surrounding the positive nitrogen site.

Table XI gives information on the effects of counteranions. In methylene chloride, OTf showed markedly high reactivity compared with other counteranions and smoothly fluorinated 77 at room temperature. ⁻BF₄, ⁻SbF₆, and ⁻ClO₄ were essentially unable to do so. The relative higher solubility of 1(-OTf) may be the reason for this, since the reactivity of counteranions in acetonitrile, which freely or sufficiently dissolve the salts 1, 1a-d, was essentially the same. However, as suggested from the solvent effects discussed above, the great reactivity of "OTf in a nonpolar solvent may partly

⁽²⁷⁾ Partridge, J. J. Abstracts of Papers; 188th National Meeting of the American Chemical Society. Philadelphia, PA. August 26-31, 1984; American Chemical Society: Washington, DC, 1984; MEDI 1.
(28) (a) Corey, E. J.; Schaaf, T. K.; Huber, W.; Koelliker, U.; Weinschenker, N. M. J. Am. Chem. Soc. 1970, 92, 397. (b) Corey, E. J.; Noyori, R.; Schaaf, T. K. *Ibid.* 1970, 92, 2586.
(29) Nakanishi, S. Steroids 1963, 2, 765; 1964, 3, 337.





be attributed to the nature of "OTf, a completely delocalized bulky anion incapable of neutralizing the positive charge of the N-F moiety as effectively as other counteranions.

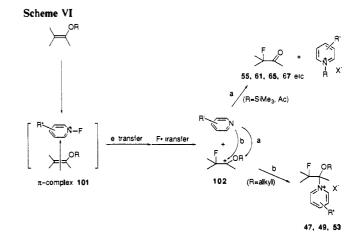
38, 39

40

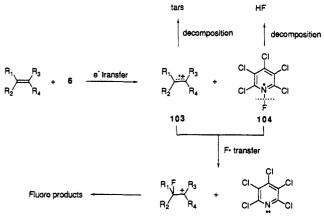
Reaction Mechanism. N-Fluoropyridinium salts appeared to provide positive fluorine (F^+ or $F^{\delta+}$) in fluorination reactions. However, this should not be the case in consideration of the extremely high ionization potential of a fluorine atom³¹ and the high-electron affinity of greatly electron-deficient pyridinium ring system. As discussed below, all fluorinations by N-fluoropyridinium salts can be explained well by a one-electron-transfer mechanism. As shown in Scheme IV, in the fluorination of a carbanion, one electron transfers from the carbanion (Nu:⁻) to a N-fluoropyridinium moiety, followed by homolytic fission of the N-F bond of 100 and the combining of F* with Nu*.

This mechanism appeared to be supported by the observed great difference between organolithiums and magnesium halides: the latter Grignard reagents gave the corresponding fluoro products, while the former did not. This is because reactions of Grignard reagents have been shown to each involve a one-electron transfer.³² This mechanism would also clearly explain that, although 2 has acidic 2,6-dimethyl protons as demonstrated in the previous paper,¹⁸ 2,4,6-trimethyl salt 2 fluorinated carbanions in good yields. The deprotonation of 2 by carbanions should not give the expected fluoroproducts. Byproducts 38, 39, and 40 may be explained by the one-electron-transfer mechansim, as seen in Scheme V. This mechanism may also explain the formation of 2-(trinitromethyl)pyridine by treatment of N-fluoropyridinium fluoride¹⁸ with trinitromethane.33

The fluorination of nonionic substrates by N-fluoropyridinium salts may result by a similar one-electron-transfer mechanism through the π -complex. The formation of this complex between an electron-deficient N-fluoropyridinium salt and an electron-rich substrate would likely occur. In fact, for example, on mixing 3



Scheme VII



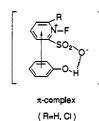
with 2-naphthol in methylene chloride, the system immediately became orange, and this color faded as fluorination proceeded. Scheme VI exemplifies the reaction mechanism with enol ethers. Electron transfer through the formation of π -complex 101, followed by F[•] transfer gives the intermediate fluoro carbocation 102, whose subsequent reactions lead to α -fluoro ketones 55, 61, 65, 67, etc. provided R is an easily eliminatable Me₃Si or CH₃CO group, or pyridinium fluoro salts 47, 49, and 53 should R be an alkyl. The presence of complete carbocations is supported by the finding that *trans*- and $cis-\beta$ -methylstyrene gave the same 1:1 mixtures of erythro and threo fluoro products.

Reactions of the strongest pentachloro salt 6 were somewhat different. Solvent addition products 52, 92-95, 97, and 98 and proton-elimination products 96 and 99 can be explained on the basis of the extremely low nucleophilicity of the resulting pentachloropyridine.

Among the reactions of olefins with 6, 1,1-dialkylated and 1,1,2-trialkylated ethylenes such as 2-methyl-1-pentene and 4methyl-1-phenyl-3-pentene afforded fluorinated products, while 1-alkylated and 1,2-dialkylated ethylenes such as 1-octene and 2-octene gave no products though other reactions occurred. The ¹⁹F NMR of these reactions showed the formation of large amounts of HF. The one-electron-transfer mechanism shown in Scheme VII would adequately explain this. The great difference between the types of alkylated ethylenes is an indication that the stability or lifetime of the intermediate radical cation species 103 may possibly be a decisive factor in the formation of fluoro products. The radical cation 103 ($R^1 = alkyl$, $R^2 = R^3 = R^4 =$ H or $R^1 = R^4 = alkyl$, $R^2 = R^3 = H$) of the latter type of ethylenes is thus so labile as to decompose before catching F* from 104, while 103 ($R^1 = R^2 = alkyl$, $R^3 = R^4 = H$ or $R^1 = R^2 = R^3 = alkyl$, $R^4 = H$) of the former ethylenes stabilized by a tertiary carbon have a lifetime sufficiently long enough to catch F[•]. The decomposition of 104 itself should result in the formation of HF since F' abstracts a hydrogen atom, probably from the solvent. It would also follow that styrene or its derivatives should give the fluorinated

⁽³⁰⁾ Baldwin, M. G.; Reed, S. F., Jr. J. Polym. Sci. 1968, 6, 2627.
(31) Sheppard, W. A.; Sharts, C. M. Organic Fluorine Chemistry; W. A. Benjamin. Inc.: New York, 1969; p 11.
(32) (a) Cowley, D. J. Organic Reaction Mechanism 1985; Knipe, A. C., Watts, W. E., Eds.; John Wiley & Sons Ltd.: New York, 1987; pp 144-145. (b) Okubo. M. Bull. Chem. Soc. Jpn. 1975, 48, 2057. (c) Okubo, M. Bull. Chem. Soc. Jpn. 1985, 58, 3108.

⁽³³⁾ Gakhand, A. A.; Khutoretskii, V. M. Izv. Akad, Nauk SSSR. Ser. Khim. 1983, 2655; Chem. Abstr. 100-85558u.



products in high yields. The resulting styrene radical cations may be stabilized by the strong effect of a phenyl group.

Selectivity in Fluorination. The exclusive ortho and para fluorinations of phenols and aniline derivatives reflect the actual electrophilic character of N-fluoropyridinium salts. In the fluorination of phenol itself, ortho/para orientation was far superior to that of XeF_2 in which the meta isomer was formed in the same yield as the para isomer $(o:m:p = 2:2:1)^{10a}$ and differed only slightly with that of CsSO₄F by which the meta isomer was scarcely formed.11a

As seen in Table 11, the ortho/para fluorination ratio of phenol varied remarkably with the structure of N-fluoropyridinium salts. The ortho/para ratios of triflates 1-6 were in the range of 1.3-3.3 and that of tetrafluoroborate 3a, 8.4. Counteranion-bound salts 12 and 13 gave the ortho isomer only. These results demonstrate the crucial function of the counteranion part to be the formation of hydrogen bonding with phenolic hydrogen. Thus, the exclusive ortho fluorination of 12 and 13 can be explained by the conformation of the π -complex fixed by hydrogen bonding between OH and bound SO₃, so that the N-F part is situated near ortho positions during the reaction, as shown in Chart III.

The high ortho/para ratio (8.4) of **3a** compared with that (3.3)of triflate 3 is reasonable in consideration of the hydrogen bonding of ${}^{-}BF_4$ which should cause the positive N-F part to remain nearby by electrostatic force. The low ratios (1.5-1.3) of 2, 4, and 5 compared with those (2.5-3.3) of 1, 3, and 6 may be due to the relative bulkiness of the groups in the vicinity of N-F which may hinder its approach to OH.

As suggested by Appleman et al., the reported high ortho/para ratios (10-14) of an ionic reagent Cs+OSO3F^{11a} can be explained by similar hydrogen bonding between OH and OSO₃F. This would also be strong support for the possibility that preferential ortho fluorination of phenol with molecular fluorine (F_2) is due to a six-membered transition state involving the hydrogen bonding between the OH and polarized fluorine, $F^{\delta+} - -F^{\delta-}$.

In the fluorination of aniline derivatives, almost exclusive ortho fluorination of the counteranion-bound salt 13 can be visualized by consideration of similar hydrogen bonding between the NH and counteranion part. For preferential ortho fluorination with CF₃OF, Fifolt et al. has indicated a mechanism involving hydrogen bonding between NH and the oxygen atom of CF₃OF as one of two possible mechanisms.35

Table IV shows the pyridine ring substituent effect on the ortho and ipso fluorination of para-alkylated phenol 27. While salts 1, 2, 3, 5, and 6 brought about exclusive ortho fluorination, salts 4, 7. and 9 each possessing two bulky α -substituents produced the fluoro dienone 29 from ipso fluorination along with o-fluoro isomer 28. The more bulky salt 4 gave a considerable amount of 29, while smaller amounts were obtained by less bulky 7 and 9. The fluorination of OH-protected 24 with 4 gave a higher proportion of 29. Tyrosine derivative 19 and estrone 21 were exclusively fluorinated at ortho positions with 3, 2, or 7. These ortho/ipso selectivities were compared with those reported for other electrophilic reagents. Both the fluorination of tyrosine 19 with CF_3OF^{36} and that of estrone with $FClO_3^{37}$ underwent the ipso

fluorination exclusively, giving the corresponding fluoro dienones. Estrone 3-methyl ether and estrone 3-acetate still gave the fluoro dienone along with small amounts of o-fluoro isomers on treatment with CF₃OF.³⁸ Thus, sterically small and nonionic reagents undergo ipso fluorination, possibly due to the low formation energy of the p-quinonoid type of intermediate compared with the corresponding o-quinonoid intermediate. However, ionic CsSO₄F reacted with 17β -estradiol to give o-fluoro derivatives only.³⁹ These data again indicate conformation fixation by hydrogen bonding to be crucial for the ortho fluorination of para-alkylated phenols. The favorable ortho fluorination of p-cresol with F_2 thus provides additional support for the presence of the six-membered transition state mentioned above.40

The reaction of FCIO₃ with sodium salt of diethyl malonate resulted in the formation of the difluoride according to Inman's report,⁴¹ while 2,4,6-trimethyl salt 2 gave the monofluoride in good yield. Thus it may be difficult for 2 to produce the difluoride, judging from the low yield of the difluoride on treatment with the sodium salt of diethyl monofluoromalonate. That sodium salt of diethyl monochloromalonate was smoothly fluorinated by 2 to give the chlorofluoromalonate in high yield is a significant finding. The difference between the fluoro and chloro substituents appears to be related to the different keto-enol equilibrium of the sodium salts. The results of the Lewis acid-catalyzed fluorination shown in Table VIII lend support to this view. Thus, with the ZnCl₂ catalyst and two equivalent amounts of 2, easily enolizable β diketone 43 produced difluoride 44, while hardly enolizable diethyl malonate could give only the monofluoride. The intermediate enolizable β -keto ester gave a mixture of mono- and difluoride (runs 3 and 4, Table VIII). A strong Lewis acid AlCl₃ was capable of converting diethyl malonate to the difluoride in good yield.

As indicated by the experiments in eq 7 and runs 5-8 in Table X11, salt 1 can clearly distinguish two reactive moieties such as an enol silyl ether moiety and olefin moiety or an activated aromatic ring, a conjugated vinyl acetate and a nonconjugated vinyl acetate moiety, and an enol silyl ether and a conjugated vinyl acetate moiety. Each of the former moieties was fluorinated exclusively. From a synthetic standpoint, this selectivity is of great use since, otherwise, the other reactive moieties would have to be protected by chemical conversion. The almost exclusive fluorination of trialkylated moiety among di- and trialkylated enol silyl ether moieties as shown in run 9 in Table XII clearly confirmed the superior regioselectivity of the N-fluoropyridinium salt system. This new, selective fluorination of the 9α -position of steroids should provide a very useful means for preparing biologically important 9α -fluoro steroids.⁴² The one-electron-transfer mechanism through the π -complex discussed above may serve as an explanation for this superiority. The experiments in runs 1-3 and 9 in Table XII show the reactivity of alkylated enol ethers toward 1 to remarkably increase with the number of alkyl groups as exemplified in eq 10. Since the ionization potential of ethylene decreases as the number of alkyl substituents increases, ⁴³ π complex formation followed by electron transfer should occur easily in the above order.

$$CH_2 = CR(OSiMe_3) < R'CH = CR(OSiMe_3) < R'R''C = CR(OSiMe_3) (R,R',R'' = alkyl) (10)$$

Regioselectivity was found to vary according to the structure

1958, 80, 6533

(42) (a) Barion, D. H. R. Pure Appl. Chem. 1977, 49, 1241. (b) Barton, D. H. R.; Godinho, L. S.; Hesse, R. H.; Pechet, M. M. J. Chem. Soc., Chem. Commun. 1968, 804.

(43) (a) Robinson, J. W. Handbook of Spectroscopy: CRC Press: 1974;
Vol. 1, pp 257-511. (b) Kimura, K.; Katsumata, S.; Achiba, Y.; Yamazaki,
T.; Iwata, S. Handbook of Hel Photoelectron Spectra of Fundamental Organic Molecule; Japan Scientific Societies Press/Halsted Press: 1981.

⁽³⁴⁾ Tsushima, T.: Kawada, K.; Tsuji, T.: Misaki, S. J. Org. Chem. 1982, 47, 1107.

⁽³⁵⁾ Fifolt, M. J.; Olczak, R. T.; Mundhenke, R. F. J. Org. Chem. 1985. 50. 4576.

⁽³⁶⁾ Barton, D. H. R.; Hesse, R. H.; Pechei, M. M.; Toh, H. T. J. Chem. Soc., Perkin Trans 1 1974, 732.

⁽³⁷⁾ Mills, J. S.; Barrera, J.; Olivares, E.; Garcia, H. J. Am. Chem. Soc. 1960, 82, 5882.

<sup>1900, 82, 3882.
(38) (</sup>a) Airey, J.; Barton, D. H. R.; Ganguly, A. K.; Hesse, R. H.; Pechet, M. M. Anales Quimica 1974, 70, 871. (b) Chavis, C.; Mousseron-Canet, M. Bull. Soc. Chim. Fr. 1971, 632.
(39) Patrick, T. B.; Darling, D. L. J. Org. Chem. 1986, 51, 3242.
(40) Misaki, S. J. Fluorine Chem. 1981, 17, 159.
(41) Inman, C. E.; Oesterling, R. E.; Tyczkowski, E. A. J. Am. Chem. Soc.

of N-fluoropyridinium salts. Thus, contrary to unsubstituted salt 1, 2,4,6-trimethyl salt 2 failed to produce any 9α -fluoro steroid 74 from 73. The bulkiness of 2 appears quite likely the reason for this. Thus, 2 was unable to approach the crowded 9-position.

Stereoselectivity also remarkably varied according to the structure of N-fluoropyridinium salts. As shown in Table X, 1 reacted with steroid 57 to give a 1:2 mixture of 6α - and 6β -isomeric steroids, and bulky 2 or 7 almost exclusively gave the 6β -isomer, possibly as a result of the fluorination at the less hindered β -side. Stereoselective fluorination regulated by structural variation should thus find useful application.

The fluorination yields of enamines 59a-c showed considerable variation according to the electronic nature of the amine part. The pK_a values of enamines of isobutyraldehyde have been shown to increase in the order of morpholino $(pK_a 5.47)$, piperidino (8.35), and pyrrolidino (8.84).44 Steroid enamines should show essentially the same order. Consistent with this, the least basic morpholino steroid 59a afforded the best yield of fluorinated product 75, while the most basic pyrrolidino 59c gave the lowest yield and large amounts of unidentified products. The milder N-fluoropyridinium salt 2 gave better yields.

A comparison was made of the regioselectivity in the 4- and 6-fluorinations of steroids with salt 1 among enamines 59, vinyl ester 57, enol alkyl ether 56, and enol silyl ether 58. The most electron-deficient 57 produced 6-fluoro steroids exclusively, while

(44) Stamhuis, E. J.; Mass, W.; Wynberg, H. J. Org. Chem. 1965, 30, 2160.

the most electron-rich 59 gave only the 4-fluoro steroid. Intermediate electron-rich 58 and 56 yielded ca. 1:2 and 1:1 mixtures of 4- and 6-isomers, respectively. Similar regioselectivity has been found in fluorination with CF₃OF⁴⁵ or FCIO₃.⁴⁶ Differences in electron distribution in the conjugated diene moiety of the substrates themselves rather than the nature of N-fluoropyridinium salt 1 may thus be the reason for this regioselectivity.

Conclusions

N-Fluoropyridinium salts provide a new system of fluorinating agents by which a wide range of nucleophilic substrates differing in reactivity can be fluorinated due to the varying degree of fluorinating power and also fluorinated very selectively through structural alteration. The scope of selective fluorination should be broadened considerably on the basis of the present results. The N-fluoropyridinium salt system should thus make possible the preparation of many useful organofluoro compounds.

Acknowledgment. The authors express their appreciation to Tsuyoshi Aoki (from Toaeiyo Co., Ltd.) for preparing fluoro lactones 88, 90, and 91.

(45) Hesse, R. H. Isr. J. Chem. 1978, 17, 60.
(46) (a) John. R.; Warnant, J. Bull. Soc. Chim. Fr. 1961, 28, 569. (b) Magerlein, B. J.; Pike, J. E.; Jackson, R. W.; Vandenberg, G. E.; Kagan, F. J. Org. Chem. 1964, 29, 2982. (c) Osawa, Y.; Neeman, M. J. Org. Chem. 1967, 32, 3055.

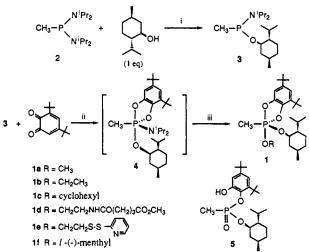
Communications to the Editor

New Synthetic Route to Unsymmetrically Substituted Pentacoordinated Phosphorus. Hydrolytically Stable **Chiral Monocyclic Oxyphosphoranes**

R. M. Moriarty,* Jun Hiratake, and Kaiming Liu

Department of Chemistry University of Illinois at Chicago P.O. Box 4348, Chicago, Illinois 60680 Received June 20, 1990

Pentacoordinated phosphorus (phosphoranes) are of interest as models for the intermediate or transition state for phosphoryl transfer occurring in the hydrolysis of phosphates and phosphonates.^{la-d} Such intermediates have been proposed for an increasing number of reactions catalyzed by phosphoryl- and nucleotidyl-transfer enzymes.^{1c,2} Monocyclic oxyphosphoranes represent an important stable model system for such intermediates. The stereochemical course of phosphoryl-transfer reactions has been discussed in terms of structure, stereochemistry, and pseudorotational processes observed for model phosphoranes.1b However, the monocyclic phosphoranes synthesized to date are invariably "symmetric" phosphoranes in the sense that at least two or three identical alkoxy substituents are bound to phosphorus. The proposed intermediates or transition states in phosphoryltransfer reactions frequently involve "unsymmetric" oxyScheme I⁴



^aReagents and conditions: (i) 1*H*-tetrazole (5 mol %), dry CH₂Cl₂, 25 °C, 40 h; (ii) dry CH₂Cl₂, 0 °C, 2 h; (iii) ROH (1 equiv), dry CH₂Cl₂, 25 °C, overnight.

phosphoranes possessing five different substituents bound to phosphorus. No general synthetic method for such unsymmetric phosphoranes has been reported.

We now describe a novel synthetic route to the unsymmetric methylphosphoranes la-e having one l-menthoxy group and various other alkoxy groups bound to phosphorus. The key synthetic step in this process is the direct displacement of the N,N-diisopropylamino group in the intermediate 4 by alcohols (Scheme I). Methylphosphoranes 1a-e were obtained in high yield after purification via column chromatography under basic conditions (Table I).

^{(1) (}a) Westheimer, F. H. Acc. Chem. Res. 1968, 1, 70-78. (b) Buchwald, (1) (a) Westheimer, F. H. Acc. Chem. Res. 1908, 1, 10-78. (b) Buchwald,
S. L.; Pliura, D. H.; Knowles, J. R. J. Am. Chem. Soc. 1984, 106, 4916-4922.
(c) Holmes, R. R. Pentacoordinated Phosphorus; American Chemical Society: Washington, DC, 1980; Vols. 1 and II. (d) Taira. K.; Lai. K.; Gorenstein,
D. G. Tetrahedron 1986, 42, 229-238.
(2) (a) Knowles, J. R. Annu. Rev. Biochem. 1980, 49, 877-919. (b)
Włodawer, A.; Miller, M.; Sjölin, L. Proc. Natl. Acad. Sci. U.S.A. 1983, 80, 3628-3631

^{3628-3631.}